REVIEW

https://doi.org/10.1007/s40820-022-00868-8



Cite as Nano-Micro Lett. (2022) 14:127

Received: 6 March 2022 Accepted: 21 April 2022 © The Author(s) 2022

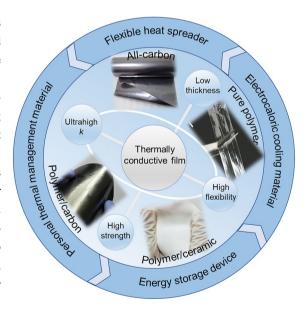
Emerging Flexible Thermally Conductive Films: Mechanism, Fabrication, Application

Chang-Ping Feng^{1 ⋈}, Fang Wei², Kai-Yin Sun¹, Yan Wang¹, Hong-Bo Lan^{1 ⋈}, Hong-Jing Shang³, Fa-Zhu Ding³, Lu Bai², Jie Yang², Wei Yang^{2 ⋈}

HIGHLIGHTS

- The state-of-the-art progress of flexible thermally conductive films with ultrahigh in-plane isotropic thermal conductivity (k) and potential application are summarized.
- The heat transfer mechanism, processing methods to enhance *k*, optimization strategies to reduce interface thermal resistance of flexible thermally conductive films are reviewed.
- The limitations and opportunities for the future development of flexible thermally conductive films are proposed.

ABSTRACT Effective thermal management is quite urgent for electronics owing to their ever-growing integration degree, operation frequency and power density, and the main strategy of thermal management is to remove excess energy from electronics to outside by thermal conductive materials. Compared to the conventional thermal management materials, flexible thermally conductive films with high in-plane thermal conductivity, as emerging candidates, have aroused greater interest in the last decade, which show great potential in thermal management applications of next-generation devices. However, a comprehensive review of flexible thermally conductive films is rarely reported. Thus, we review recent advances of both intrinsic polymer films and polymer-based composite films with ultrahigh in-plane thermal conductivity, with deep understandings of heat transfer mechanism, processing methods to enhance thermal conductivity, optimization strategies to reduce interface thermal resistance and their potential applications. Lastly, challenges and opportunities for the future development of flexible thermally conductive films are also discussed.



KEYWORDS Thermal conductivity; Flexible thermally conductive films; Heat transfer mechanism; Interface thermal resistance; Thermal management applications

Published online: 14 June 2022





[☐] Chang-Ping Feng, fengc_p@163.com; Hong-Bo Lan, hblan99@126.com; Wei Yang, weiyang@scu.edu.cn

Shandong Engineering Research Center for Additive Manufacturing, Qingdao University of Technology, Qingdao 266520, People's Republic of China

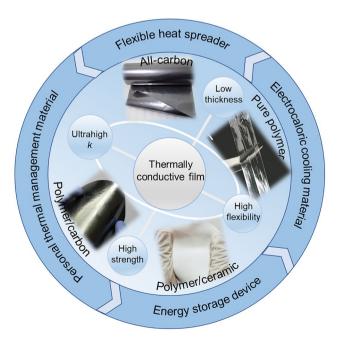
² State Key Laboratory of Polymer Materials Engineering, College of Polymer Science and Engineering, Sichuan University, Chengdu 610065, People's Republic of China

Institute of Electrical Engineering, Chinese Academy of Sciences, Beijing 100190, People's Republic of China

1 Introduction

Owing to the rapid development of high-power densification and high miniaturization of electronics, effective thermal management is quite urgent for electronics in the fields of communication, military and energy storage systems, and the main objective of thermal management is to remove excess energy from electronics to ambient environment [1–6]. Typical thermally conductive materials including thermal greases, thermal adhesives, thermal pads and bulk polymer composites with high isotropic thermal conductivity (k) have been widely used as thermal interface materials (TIMs), heat sink and heat spreader in the field of electronics [7, 8]. However, thermally conductive films with excellent flexibility and superhigh in-plane k are getting more attention than conventional thermally conductive materials, and significant efforts have been made in developing flexible inplane thermally conductive films including pure polymer films, all-carbon films and polymer-based composite films (Fig. 1) [9–13].

Recently, extensive research efforts have been dedicated to fabricating paper-like composites with hierarchical structures and ultrahigh in-plane k, such as reduced graphene oxide (RGO) film (1940 W (mK)⁻¹ [14]), carbon nanotubes



 ${\bf Fig.\,1}\,$ Overview of flexible thermally conductive films for thermal management

(CNTs) film (200 W (mK)⁻¹ [15]), boron nitride /polyvinyl alcohol (BN/PVA) film (120.7 W $(mK)^{-1}$ [16]), boron nitride nanosheets/poly(diallyl dimethyl ammonium chloride) (BNNS/PDDA) film (200 W (mK)⁻¹ [17]) and BNNS/ nanofibrillated cellulose (NFC) film $(145.7 \text{ W} (\text{mK})^{-1} [18])$. Constructing an effective thermally conductive filler network and reducing phonon scattering at the interfaces (filler/filler, polymer/polymer and filler/polymer) are the main strategies to obtain thermally conductive polymer composite films [19-21]. More impressively, ultradrawn ultrahigh molecular weight polyethylene (UHMWPE) films with metal-like k of 63 W (mK)⁻¹ have been achieved [22], while the k of common polymer is just around 0.2 W (mK)⁻¹. Transforming the molecular chain structure of polymers into regular arrangement in a certain direction during polymerization or ultradrawing processing is the main strategy to obtain intrinsically thermally conductive polymer films [23, 24]. In summary, thermally conductive films with excellent flexibility and ultrahigh k have been extensively studied. Figure 2 presents the summary of thermally conductive films with different in-plane k.

Unfortunately, most of these flexible thermally conductive films cannot be used in common thermal management applications such as TIMs to effectively transfer the heat from heat source to heat sink vertically, because these films usually showed very low through-plane k [25, 26]. However, compared to isotropic thermally conductive materials, these thermally conductive films with low thickness, high mechanical strength and excellent flexibility show great potential in thermal management applications such as flexible heat spreader, wearable technologies, personal thermal management, on-skin electronics and energy storage devices, which can effectively transfer the heat from hightemperature positions in the in-plane direction without the compromise of electronics flexibility, while holding back the effect of adjacent components [27, 28]. For example, owing to high in-plane k and adequate breathability, graphene/cellulose films can be used as heat management materials in on-skin electronics [29].

In the past few years, a number of significant progresses focusing on thermally conductive materials have been witnessed. However, a comprehensive review of flexible thermally conductive films involving heat transfer physics, thermal conductivity measurements, fabricating methods, optimization strategies to reduce interface thermal resistance (ITR) and their potential applications is rarely reported.

Nano-Micro Lett. (2022) 14:127 Page 3 of 34 127

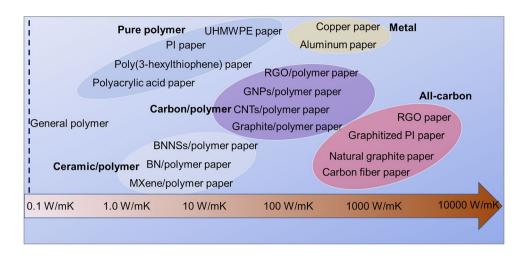


Fig. 2 The summary of flexible thermally conductive films with different in-plane k

Here, this review aims to summarize the state-of-the-art progress of flexible thermally conductive films with ultrahigh in-plane k. First, thermal transport mechanism in polymer and composites are discussed, and the generally used k measurement techniques of thermally conductive films are introduced. Then, we highlight the fabrication methods of emerging flexible high-performance thermally conductive films including pure polymer films, all-carbon films, carbon/polymer composite films and ceramic/polymer composite films, and their potential thermal management applications. Finally, we put forward some views on the challenges and some key points for the exploration of high-performance flexible thermally conductive films.

2 Heat Transfer and Thermal Conductivity Measurements of Thermally Conductive Films

2.1 Heat Transfer of Polymers

In crystalline solids, the thermal transport can be understood as the propagation of phonons and their scatterings, and the k of solid materials can be generally written as an integration over the phonon spectrum [23, 30]:

$$k = 1/3 \int \hbar \omega N(\omega) \frac{\partial f}{\partial T} v^2(\omega) \tau(\omega) d\omega = 1/3 \int C(\omega) v^2(\omega) \tau(\omega) d\omega$$
(1)

where ν is the phonon group velocity, $C(\omega)$ is the spectral specific heat, $N(\omega)$ is the density of state, $\int d\omega$ is integrating

over the entire phonon spectrum and summing over all polarizations and f is the Bose–Einstein distribution [23, 30].

The phonon transfer mechanism of crystalline polymers is more complicated than crystalline solids, because crystalline polymers possess complicated multilevel structure. To understand the heat transfer mechanism in polymers, the first-principle and molecular dynamics (MD) simulation have been utilized to study the heat conduction in polymer chains and single crystals. In particular, Huang et al. [31] used the first-principle-base anharmonic lattice dynamics to investigate the k of both bulk and single-chain polyethylene (PE), and a very high k of 1400 W $(mK)^{-1}$ in single-chain PE was observed compared with 237 W (mK)⁻¹ for bulk PE crystals. Figure 3a shows the phonon transfer contributions from each phonon branch, showing that longitudinal phonon modes dominate the thermal transport in PE chains, while transverse phonon branches with quadratic dispersions contribute little to k due to their vanishing group velocities and limited lifetimes in the long wavelength limit. Theoretically, the k of crystalline polymers along the chain alignment direction can be estimated with Eq. (2) [30, 32]:

$$k = \frac{213E^{3/2}\delta}{M_b^{0.48}M_s^{0.02}P^3V^{2/3}T}$$
 (2)

where E is the averaged bond energy in the backbone of crystalline polymers, δ is the in-plane bond ratio, M_b is the averaged mass of the backbone atoms, M_s is the average atomic mass of side chain atoms, P is the chain rotation ratio, T is the temperature and V is the total volume of the unit cell [30]. The model can be readily applied to calculate





127 Page 4 of 34 Nano-Micro Lett. (2022) 14:127

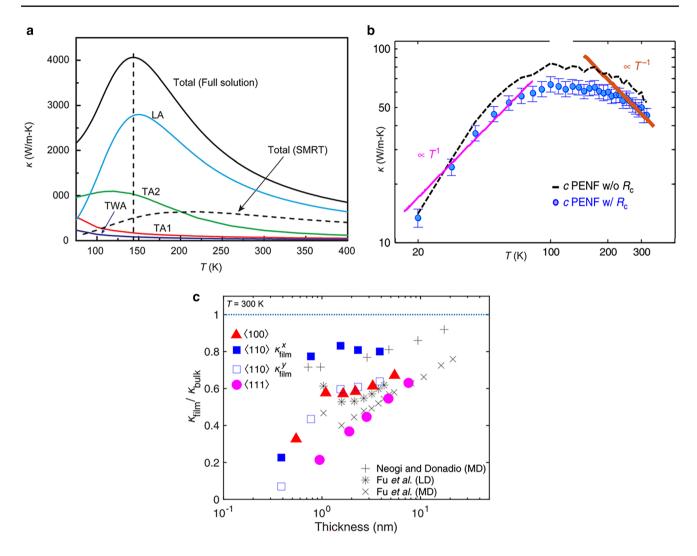


Fig. 3 a Variations of the axial *k* of an infinite one-dimensional PE chain as a function of temperature, along with the absolute *k* contributions from the four acoustic phonon modes and the *k* values from the single-mode relaxation-time model. TA1 and TA2 are the two transverse phonon modes vibrating perpendicular to the chain axis, TWA is the twisting mode and LA is the longitudinal mode. Reproduced with permission from Ref. [31]. Copyright 2017, American Chemical Society. **b** *k* of PE nanofiber as function of temperature. Reproduced with permission from Ref. [3]. Copyright 2018, Springer Nature. **c** Ratio of *k* of thin PE films to *k* of PE bulks as function of thickness dependence. Reproduced with permission from Ref. [33]. Copyright 2021, American Physical Society

k of crystalline polymers without complex simulations. From the model, it can be concluded that strong bond in backbone, small side chain mass, small unit cell and aligned backbone within one plane are preferred to obtain high k [32]. Using MD simulation, Luo et al. [34] also found that π -conjugated polymers with aligned and rigid backbones showed higher k, due to large phonon group velocities and suppressed segmental rotations which enabled long phonon mean free paths.

The k of polymers shows strong morphology dependence. For example, ultradrawn process can significantly increase the crystal and chain arrangement, giving rise

to a high intrinsic k in the alignment direction. The observed increase of k in oriented crystalline polymer materials can be ascribed to the crystal orientation for draw ratios lower than 80, followed by the increase in crystal size at higher stretching [22]. In semicrystalline polymers such as polyethylene oxide (PEO), the alignment of polymer chains and the orientation of crystalline grains usually exist simultaneously. In this case, Lu et al. [35] found that the polymer chain alignment in the amorphous region showed primary contribution for thermal transfer enhancement.

Besides, the phase transition of polymers can destroy the along-chain segmental order, which leads to a significant reduction of k by almost one order of magnitude [34]. For example, when the polymer gets into rubbery state, the molecular chains of the amorphous phase begin to move, leading to a great reduction in the phonon mean free path and k [36]. Therefore, the k of polymers shows a strong temperature dependence. Figure 3b gives the k of PE nanofiber as function of temperature. It can be seen that the kincreases as T¹ over the low-temperature range and can reach to 90 W (mK)⁻¹ owing to the increased heat capacity and then reduces as T⁻¹ at higher temperature owing to anharmonic phonon scattering in the crystals [3]. Bai et al. [36] studied the effect of temperature on the k of poly(L-lacticacid) (PLLA) material, and the results suggested that the k of PLLA increases with the increasing of temperature when the temperature is below the glass transition temperature, but the increase is very limited.

Owing to the disordered nature of amorphous polymers, the thermal conduction of amorphous polymer is inherently complex compared with crystalline polymers. Meanwhile, the understanding of their thermal transport mechanism is relatively poor. Many thermal transport mechanisms in crystalline solid cannot be used to illuminate the thermal transfer in amorphous polymers. The k of bulk amorphous polymers is inhibited by highly coiled and entangled intrachain structure, loose chain packing with voids dampening the speed at which vibrations propagate, and weak nonbonding interchain interactions (e.g., van der Waals force) [37]. The minimum thermal conductivity model (MTCM) can be used to well describe the k of amorphous polymers [38], and the minimum k based on MTCM is expressed as:

$$k_{\min} = \left(\frac{\pi}{6}\right)^{1/3} k_B n^{2/3} \sum_{i=1}^{3} V_i \left(\frac{T}{\Theta_i}\right)^2 \int_{0}^{\Theta_i/T} \frac{x^3 e^x}{(e^x - 1)^2} dx \qquad (3)$$

where n is the atomic density, Θ_i is the Debye cut-off temperature, k_B is the Boltzmann constant and ν_i is speed of sound [39]. Hsieh et al. [40] measured the pressure dependence of the k of poly(methyl methacrylate) through time-domain thermoreflectance and silicon carbide anvil-cell techniques and demonstrated that the k can be accurately predicted by MTCM.

Weak chain interactions have been considered to be a bottleneck for enhancing k of polymers, thus, enhancing chain

interaction and introducing covalent crosslinkers between polymer chains have been an important route for enhancing k [41]. For example, Kim et al. [42] systematically explored the effect of several different H-bonding strategies, and the results demonstrated that given blends of poly(N-acryloyl piperidine)/poly(acrylic acid) with an exceptionally homogeneous distribution of strong H-bonds showed the highest k of 1.5 W (mK)^{-1} . Pipe et al. [41] studied the mechanism of heat transfer in crosslinked polymers, and found that crosslinker can effectively enhance k when crosslinker is short in length and can bring polymer chains closer to each other, and the interchain interactions were highly dependent on polymer chains distance.

Low dimensionality of polymers can effectively enhance the k, due to the reduction of scattering channels and the removal of inter-layer coupling governed by anharmonic van der Waals force [31]. Thus, nanoscale polymer films or fiber show much higher k than bulk polymers. However, as the thickness of films is comparable to or smaller than that of phonon wavelength, the phonon transport properties will be significantly changed (Fig. 3c) [33]. The anharmonic lattice dynamics calculations suggest that anharmonic coupling between surface and internal phonons localized in thin films significantly suppresses the overall in-plane thermal conduction, and surface-internal phonon scattering predominantly affects the reduced k of thin films [33].

2.2 Heat Transfer of Composites

The heat transport mechanism in composites is more complex than that in pure polymers, and the k of composites depends on multiple factors including thermally conductive filler characteristics (size, shape, crystal structure) [43–47], polymer matrix characteristics (crystallization degree, molecule weight, interchain interaction and chain orientation) [3, 24, 36, 48], microstructure control of fillers (filler orientation and network structure) [49–51] and ITR (filler/filler, polymer/polymer, and filler/polymer) [52]. The parameters such as loading and intrinsic k of thermally conductive filler play a decisive role in the resultant k of composites. When filler loading is low, thermally conductive fillers are challenging to construct effective thermally conductive pathways to transfer the phonon. Thus, high loading and high intrinsic k of fillers





127 Page 6 of 34 Nano-Micro Lett. (2022) 14:127

are needed to improve the k of composites significantly. When the filler is identified, microstructure control of filler has become a more crucial factor in constructing effective thermal transport pathways, reducing interfacial thermal resistance between filler/polymer and obtaining higher k [53]. For example, the perfect alignment of RGO platelets undoubtedly endows the RGO films with extraordinary in-plane k owing to the intrinsically high intrinsic k of graphene along the basal planes and the limited filler/polymer interfaces [54]. The detailed explanations of the relationship between the k of composites and multiple factors have been systematically summarized by some reported reviews [53, 55–57].

Theoretical simulation of thermally conductive composites can accurately predict the k of composites, quantitatively analyze the influence of various factors on k and describe the complex heat transfer mechanisms in composites. At the microscopic level, the common method of theoretical simulation of composites is the molecular dynamics methods, including equilibrium molecular dynamics and nonequilibrium molecular dynamics [43]. The non-equilibrium molecular dynamics method is more commonly used for the k calculation of composites because this method can account for arbitrary shapes and structures of the composites without any assumptions or simplifications and can describe the vibrational motion of phonons in detail [43]. For example, Sun et al. [44] used non-equilibrium molecular dynamics simulation to study the effects of microstructure control of fillers, thermal property mismatch at the interface and polydispersity of fillers on the k values of composites. The simulation results demonstrated that a larger mismatch at the interface between polymers and fillers leads to a smaller k. In addition, the fillers with a larger interfacial area perpendicular to heat flow or a more significant interface density also yield a smaller k. At the macroscopic level, the finite element method and the finite difference method are widely used methods to study the heat transfer mechanisms of composites. For example, Tsekmes et al. [45] used the finite element method to investigate the effect of filler shape, size, intrinsic k, the interaction between fillers, and surface modification on the k of composites. The simulation results demonstrated that fillers with a high aspect ratio could more easily construct thermally conductive pathways along the direction of the heat flow.

Although the percolation threshold phenomenon in thermally conductive epoxy/graphene composites have been reported in several publications [58, 59], unlike percolation threshold phenomenon in electrically conductive materials, most experimental studies have failed to observe the percolation threshold phenomenon in thermally conductive materials. A main reason is that the polymer matrix cannot be treated as a perfect thermal insulator, and thus, phonon transport can still carry on through the polymer matrix. Therefore, the construction of the thermally conductive pathways will not cause an intense change in the k [60]. Although percolation threshold phenomenon is not obvious, the concept of "thermal transport pathways" has been widely used to explain the enhancement of k of composites [61, 62]. Figure 4 shows the thermal transport pathways in different kinds of films including polymer film, all-carbon

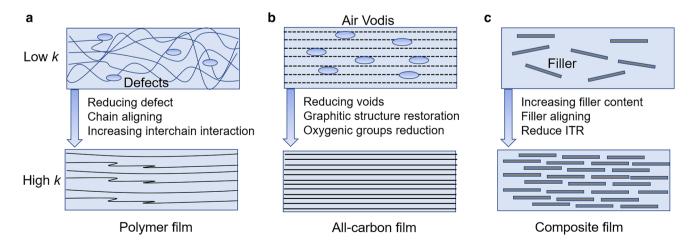


Fig. 4 The construction of thermal transport pathways in different kinds of films: a polymer film, b all-carbon film, and c composite film

Nano-Micro Lett. (2022) 14:127 Page 7 of 34 127

film and composite film. Effective thermal transport pathways can be constructed by aligning polymer chains, aligning two-dimensional filler sheets, and overlapping of fillers across in-plane direction in the matrix of composite films, respectively. Simple compounding of thermally conductive fillers and polymers generally leads to random distribution of fillers and increase of filler/polymer interfaces, resulting in high ITR and limited k [63]. Thus, constructing effective thermal transport pathways and reducing interfacial thermal resistance between filler/polymer are the main strategies to fabricate highly thermally conductive composite films [64].

2.3 Thermal Conductivity Measurements of Thermally Conductive Films

Although many thermal technologies have been developed to test the k of materials, the in-plane k of films can only be measured by thermal bridge method, laser flash method, 3ω method, the steady-state infrared thermography, optothermal Raman spectroscopy and Völklein method.

Figure 5a shows the schematic of thermal bridge method for k measurement of films. The films sample is suspended between heater and heat sink inside a vacuum chamber, and the heat transfers from the heater to heat sink along the film sample. The in-plane k of films can be calculated as:

$$k = \frac{qL}{\operatorname{Wd}(T_1 - T_2)} \tag{4}$$

where T_1 , T_2 , q, L, W and d are the heater temperature, heat sink temperature, heat flux, sample length, width and thickness, respectively [65].

The laser flash method was first reported by Parker in 1960 [66] and is now the most popular technique to obtain in-plane k in scientific community. During testing a high-intensity light pulse is absorbed in the surface of samples, then the temperature of rear surface is tested and recorded by an infrared detector. The thermal diffusivity can be calculated as:

$$\alpha = \frac{1.388}{\pi^2} \frac{d^2}{t_{1/2}} \tag{5}$$

where $t_{1/2}$ is the time for the rear surface to reach half of the maximum temperature rise. The k was calculated by

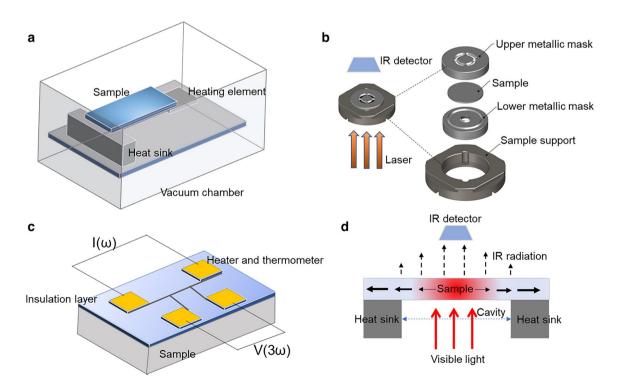


Fig. 5 The widely used thermal conductivity measurements to test the in-plane k of films: **a** thermal bridge method, **b** flash method, **c** 3ω method, and **d** steady-state infrared thermography





127 Page 8 of 34 Nano-Micro Lett. (2022) 14:127

 $k = \alpha \times \rho \times C_p$, where k, α , ρ and C_p represent the thermal conductivity, thermal diffusivity, density and specific heat capacity of the composites, respectively. Before testing, both surfaces of sample should be coated with a thin graphite layer to improve the light absorption [67]. To test the inplane k of films, film samples need to be held between two metallic masks, with the lower metallic mask possessing a circular hole in the central region to allow the light beam to pass and heat the central region of the sample (Fig. 5b). The upper metallic mask possesses arc-shaped openings through which the temperature can be monitored by an infrared detector. Lastly, a two-dimensional heat transport model is used to calculate the resultant in-plane k of film. The most commonly used commercial instruments is Netzsch LFA HyperFlash [68].

The 3ω method was first reported by Cahill in 1987 and has become commonly used to measure the k of polymer films and composite films [69]. As shown in Fig. 5c, when testing a thin metal strip is deposited on the top of the sample to serve as heater and thermometer, and an AC current at a frequency of ω is injected into the metal strip to create Joule heat at a frequency of 2ω , and a 3ω voltage signal can be detected by the lock-in amplifier [68]. The k can be determined by measuring the thermal response of the film-on-substrate system and comparing it with the thermal response in the absence of the thin film [70]. Ju et al. [71] have developed a 3ω method to test the in-plane k of films using a very narrow metal strip which is sensitive to the thermal conduction in both in-plane and through-plane direction.

Figure 5d shows the schematic of steady-state infrared thermography for k measurement of films. The thin film is suspended over a cavity in an opaque substrate using as heat sink and shadow mask for the illumination. The film is homogenously illuminated from below by visible light with an absorbed power density Q. A steady-state temperature gradient can be generated by homogeneous heating from absorbing visible light and heat dissipation from lateral heat sink [72]. The temperature distribution can be recorded by an infrared camera and fitted to the theoretical temperature distribution for the specific hole geometry to obtain the in-plane k of films [72]. The theoretical temperature distribution T(r) can be given by Eq. (6):

$$T(r) = -\frac{Q}{4kd}(r^2 - r_0^2) + T_0 \tag{6}$$

where Q is the absorbed power density, k is the in-plane thermal conductivity of the film, r_0 is the radius of the cavity, T_0 is the temperature of the substrate and d is the thickness of film [68].

Table 1 presents the comparison of the advantages, disadvantages and sample geometry of thermal technologies presented in the review to measure the in-plane k of films. In summary, various thermal technologies have been developed to test the in-plane k of films. However, a standardization agreement among the international scientific community on how to test in-plane k of films is urgently needed [73]. To ensure the accuracy and creditability of

Table 1 The comparison of advantages and disadvantages of thermal technologies presented in the review to measure the in-plane k of films [68, 73, 74]

| Methods | Advantages | Disadvantages | Sample geometry |
|------------------------------------|---|--|---------------------------------|
| Thermal bridge method | Substrate effect eliminated; can obtain <i>k</i> directly | The effect of thermal radiation losses and contact thermal resistance is ignored; extensive microfabrication works | Nanoscale or microscale samples |
| Flash method | Wide temperature range; fast and noncontact; low cost | Need surface coating; need smooth film surfaces; need specific heat capacity and density | > 100 µm in thickness |
| 3ω method | Can obtain <i>k</i> directly; insensitive to the radiation and convective heat losses | Microfabrication of the metal stripe; need good insulation layer | Sub-micrometer thick samples |
| Steady-state infrared thermography | Fast and noncontact; can obtain <i>k</i> directly | Sample needs substantial optical absorptance and large emissivity; need extensive calibrations of the experimental set up | Sub-micrometer thick samples |

Nano-Micro Lett. (2022) 14:127 Page 9 of 34 127

the results, some researchers prefer to crosscheck their results by different techniques [68].

3 High-performance Thermally Conductive Films

3.1 Pure Polymer Films

Commonly, polymers are thermal insulators with low k of 0.02-0.2 W (mK)⁻¹ owing to the very limited mean free path of heat-conducting phonons caused by defects, such as voids, polymer chain ends, entanglement, impurities and the amorphous arrangement of polymer chains [75]. Mixing with high-k filler is the most common method to enhance the k of polymers, but the introduction of high loading fillers inevitably leads to high cost, high density, poor mechanical properties and undesirable electrical and optical properties [37]. Thus, it is highly desired and urgently needed to develop pure polymers with high intrinsic k.

Recently reported pure polymer films with high intrinsic k are presented in Table 2. One can see that the most common molecular engineering strategies to enhance the intrinsic k of polymer includes the alignment of polymer chains through stretching, the increase of degree of crystallinity with heat treatment and the improvement in the molecules interactions [76, 77]. Atomistic simulations and numerical

predictions suggested that individual crystalline PE chain exhibits extraordinary high intrinsic k, over 237 W (mK)⁻¹ [31]. However, experimental validation of such a theoretically high k remains elusive [24].

Notably, the k of ultradrawn PE nanofibers with diameters of 50–500 nm can reach up to $104 \text{ W} (\text{mK})^{-1}$, because the aligned polymer chains in ultrdrawn nanofibers can serve as efficient phonon transport pathways along the axis [76]. Also, pure PE-based polymer films with ultrahigh intrinsic k were fabricated by stretching or shearing. For example, Chen et al. [24] reported a ultrdrawn PE film with metal-like k of 62 W (mK)⁻¹, and the thermal modeling indicates that the films consist of nanofibers with crystalline and amorphous regions, and the non-crystalline chain in the amorphous regions can achieve a high k via chain disentanglement and alignment (Fig. 6a). Similarly, Ronca et al. [22] fabricated PE films with the reduced number of entanglements by uniaxially and biaxially stretching in the solid-state without any solvent, and the increase of k showed two separate regimes which was attributed to the initial crystal orientation and subsequent chain extension. Recently, Ren et al. [78] reported a very simple solution gel-shearing method to fabricate PE films with an in-plane k of $10.74 \text{ W} (\text{mK})^{-1}$, which is ascribed to the alignment and close packing of ultrahighmolecular weight crystalline chains, facilitating the formation of separated nanocapacitor with high k (Fig. 6b). In brief, a shearing rod drags the UHMWPE solution gel across

Table 2 The summary of pure polymer films with high intrinsic k

| Sample | Fabrication method | Strategy | $k \left(\mathbf{W} \left(\mathbf{mK} \right)^{-1} \right)$ | Measurement method | Refs. |
|---|--|---|---|------------------------------------|-----------|
| UHMWPE films | Ultradrawing | Chain alignment | 62 | Home-built steady-state system | 2019 [24] |
| UHMWPE films | Ultradrawing | Chain alignment, Enhancing crystallinity | 63 | Laser flash technique (LFT) | 2017 [22] |
| UHMWPE films | Solution gel-shearing | Chain alignment | 10.74 | Hot disk | 2021 [78] |
| Poly(3-hexylthiophene) | Bottom-up oxidative chemi- cal vapor deposition | π -π stacking interactions | 2.2 | Time-domain thermore- flectance | 2018 [79] |
| Grafted brushes of poly(3-methylthiophene) | Surface-initiated polymerization | Polymer brush alignment | 2.0 | Time-domain thermore- flectance | 2016 [80] |
| Poly(<i>N</i> -acryloyl piperidine)/poly(acrylic acid) | Spin casting | Enhancing interchain H-bonds interactions | 1.5 | 3ω method | 2014 [42] |
| Polyacrylic acid | Spin casting | Enhancing degree of ionization | 1.2 | 3ω method | 2017 [81] |
| PLLA | Hot compression and heat treatment | Enhancing crystallinity | 0.348 | LFT | 2018 [36] |
| Liquid crystalline polyimide (PI) | | Retaining microscopically ordered chain structure | 2.11 | 1 | 2021 [82] |





a heated substrate while driving the gel solution between the rod and the substrate, and then the UHMWPE film is formed and peeled off from the glass substrate at room temperature [78]. The used solution gel-shearing process is more facile than widely used ultradrawing process. However, toxic solvent is inevitably used to dissolve UHMWPE in this method.

In addition to using stretching or shearing process to enhance the alignment of molecular chains, design specific monomer in polymerization process is another method to enhance the alignment of molecular chains. More specifically, Gu et al. [82] synthesized a high thermally conductive liquid crystalline PI films by optimizing the liquid crystal range to fit the curing temperature, and the molecular chains in PI films showed a perfectly ordered structure which can be maintained after solidification, thus giving the PI film a high intrinsic in-plane k of 2.11 W (mK)⁻¹.

Besides, adjusting the molecules interactions is another effective route to enhance intrinsic k of pure polymers. As shown in Fig. 6c, Chen et al. [83] reported a conjugated poly(3-hexylthiophene) film prepared by oxidative chemical vapor deposition. By simultaneously harnessing the strong conjugated bonds along polymer chains and the π - π interactions between polymer chains, the films delivered an in-plane k of 2.2 W (mK)⁻¹. Recently, Shanker et al. [81] used electrostatic repulsive forces between ionized pendant groups to stretch the polyelectrolyte backbone at the molecular level, resulting in strong ionic interchain interactions and stiffed polymer chain conformations which both contributed to significantly improved k. The k of polyacrylic acid films increased with increasing ionic interchain interactions, reaching up to 1.2 W (mK)⁻¹.

To date, several kinds of pure polymer films with high intrinsic k have been successfully fabricated. However, it remains a long-standing challenge to enhance the k of polymers by simultaneously engineering the intramolecular and intermolecular interactions using more facial and effective methods, which is the key to realizing diverse applications in industrial thermal management. In addition, complicated fabrication process, widely used toxic solvents and high cost still hamper their large-scale production.

3.2 All-Carbon Films

Owing to low atomic mass, simple crystal structure, low anharmonicity and strong bonding, graphene possesses a distinguished intrinsic k of 5300 W $(mK)^{-1}$, thus graphene sheets have become a promising building block for constructing ultrahigh thermally conductive films [14, 84, 85]. Table 3 presents the summary of recently reported thermally conductive all-carbon films with high in-plane k. RGO films with k of 60–1940 W $(mK)^{-1}$ [86] have been fabricated by thermal annealing of graphene oxide (GO) films at high temperatures over 1000 °C and hot compressing. More specifically, Gao et al. [14] used giant GO with an average lateral size of 108 µm as raw material at a high temperature of 3000 °C and ultrahigh pressure of 300 MPa to yield defectfree RGO film, and the resultant RGO film exhibited a promising k of 1940 W $(mK)^{-1}$ and excellent flexibility (Fig. 7a). Noted that blade coating and solution casting are more facile than vacuum filtration to obtain GO film (Fig. 7b-c). The k of RGO film depends heavily on the graphitic structure restoration at high-temperature thermal annealing condition (2000–3000 °C) [52, 87, 88], which leads to high manufacturing cost and restricts their practical thermal management applications [89, 90].

Thus, in order to reduce the thermal annealing temperature, Li et al. [90] adopted glucose as an activated carbon resource to repair the defects in graphene sheets at relatively a low temperature of 1000 °C for thermal treatment, and the k of resultant RGO films can also reach up to 1300 W $(mK)^{-1}$. Apart from the high-temperature thermal annealing, chemical reduction can also be used to prepare RGO films. For example, Li et al. [54] adopted chemical reduction method employing hydroiodic acid as the reducing agent to reduce GO films, and the k of obtained RGO films can reach up to 1102.6 W (mK)⁻¹. It is worth noting that the polymer residues on the surface of graphene films have a significant impact on the final k. For example, Kubal et al. [107] achieved effective modulation of in-plane k of graphene films in the range of 30% to 50% of the maximum value by controlling the polymer residue level and cluster separation. Their study demonstrated that the change in k is attributed primarily to the suppression of the out-of-plane acoustic (ZA) phonon transfer, which dominates the thermal transport in single-layer graphene at room temperature.

The chemical vapor deposition (CVD) method is more effective to obtain perfect graphene films, and Ruoff et al. [100] reported a graphene film with in-plane k of 2292 W (mK)⁻¹ and in-plane electrical conductivity of 2.2×10^5 S m⁻¹ through stacking 100 layers of CVD-grown graphene. The outstanding performance of graphene films were

Nano-Micro Lett. (2022) 14:127 Page 11 of 34 127

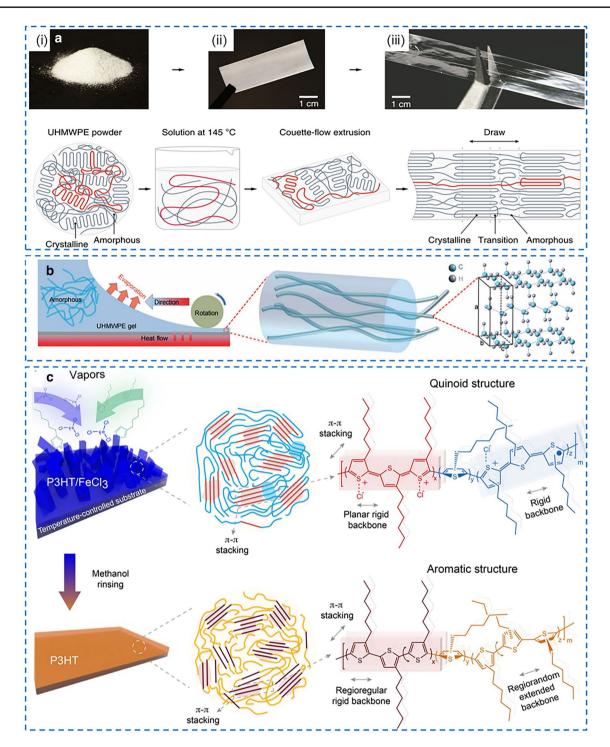


Fig. 6 a Fabrication of UHMWPE films with high intrinsic *k* via ultradrawing process. Reproduced with permission from Ref. [24]. Copyright 2019, Springer Nature. **b** Fabrication of UHMWPE films with high intrinsic *k* via solution gel-shearing process. Reproduced with permission from Ref. [78]. Copyright 2021, American Association for the Advancement of Science. **c** Fabrication of conjugated poly(3-hexylthiophene) films with intrinsic *k* using oxidative chemical vapor deposition. Reproduced with permission from Ref. [83] Copyright 2018, American Association for the Advancement of Science

127 Page 12 of 34 Nano-Micro Lett. (2022) 14:127

Table 3 The summary of thermally conductive all-carbon films with high in-plane k

| Sample | Fabrication method | In-plane $k (W (mK)^{-1})$ | Measurement method | Flexibility and toughness | Refs. |
|----------------|---|----------------------------|-------------------------------------|--|------------|
| RGO film | Solvent casting and thermal reduction | 61 | LFT | - | 2015 [86] |
| RGO film | Solvent casting and thermal reduction | 1100 | LFT | - | 2014 [2] |
| RGO film | Vacuum filtration and thermal reduction | 1043.5 | LFT | - | 2014 [91] |
| RGO film | Electro-spray deposition and thermal reduction | 1238.3 | Self-heating method | - | 2014 [92] |
| RGO film | Vacuum filtration and thermal reduction | 1529 | Self-heating method | - | 2017 [93] |
| RGO film | Vacuum filtration and thermal reduction | 1940 | LFT | Elongation at break of 16%; 100,000 bending cycles | 2017 [14] |
| RGO film | Vacuum filtration and thermal reduction | 1390 | LFT | Elongation at break of 2.2% | 2015 [94] |
| RGO film | Vacuum filtration and thermal reduction | 1300 | LFT | Elongation at break of 4.65%; 1000 bending cycles | 2018 [90] |
| RGO film | Blade coating and thermal reduction | 739.56 | LFT | - | 2020 [95] |
| RGO film | Self-fusion strategy and thermal reduction | 1224 | LFT | - | 2020 [96] |
| RGO film | Wet spinning and chemical reduction | 1102.6 | LFT | - | 2020 [54] |
| RGO film | 3D printing and thermal reduction | 118.7 | Self-heating-sensing electrothermal | - | 2019 [97] |
| RGO film | LBL self-assembly | 2514 | Ramon method | _ | 2021 [98] |
| CNTs film | In situ alignment and further stretching-pressing | 700.15 | LFT | Elongation at break of 6.0% | 2021 [99] |
| Graphene films | CVD and LBL assembly | 2292 | LFT | Elongation at break of 2.95% | 2019 [100] |
| GPI | Polyimide graphitization | 1781 | LFT | _ | 2021 [101] |
| GPI | Polyimide graphitization | 1092 | LFT | _ | 2021 [102] |
| RGO/CF | Vacuum filtration | 977 | LFT | Elongation at break of 1.6%; 6000 bending cycles | 2014 [103] |
| RGO/CNR | Vacuum filtration | 890 | / | - | 2019 [104] |
| EGF film | Ball milling and vacuum filtration | 242 | LFT | Elongation at break of 0.5% | 2020 [105] |
| RGO/EGF film | Ball milling and vacuum filtration | 212 | LFT | Elongation at break of 1.8% | 2020 [106] |

attributed to the near-perfect in-plane crystalline order and unique stacking configuration in through-plane direction.

Moreover, natural graphite (NG) films (100–700 W $(mK)^{-1}$) and graphitized polyimide (GPI) films (1000 [103] and 1750 W $(mK)^{-1}$ [2]) with ultrahigh k have been produced from expanding graphite via compressing and graphitization of PI films at high temperatures, respectively [108]. Some polymers with high carbon yield as precursors can also be transformed into graphite structure after carbonization, a telling example is PI with

dianhydride and diamine structures [101, 108]. Under high temperature, the elements of N, H and O can escape in the form of gas from PI films [108]. As shown in Fig. 7d, Min et al. [102] developed a GPI film with high in-plane k of 1092 W (mK)⁻¹ after the graphitization of PI and found that 3.5 wt% catalyst pyridine can effectively improve the crystallinity and promote molecular arrangement and crystal lattice growth. In addition, some other thermally conductive all-carbon films, such as exfoliated graphene fluoride (EGF) films [105], RGO/EGF hybrid films [106],

Nano-Micro Lett. (2022) 14:127 Page 13 of 34 127

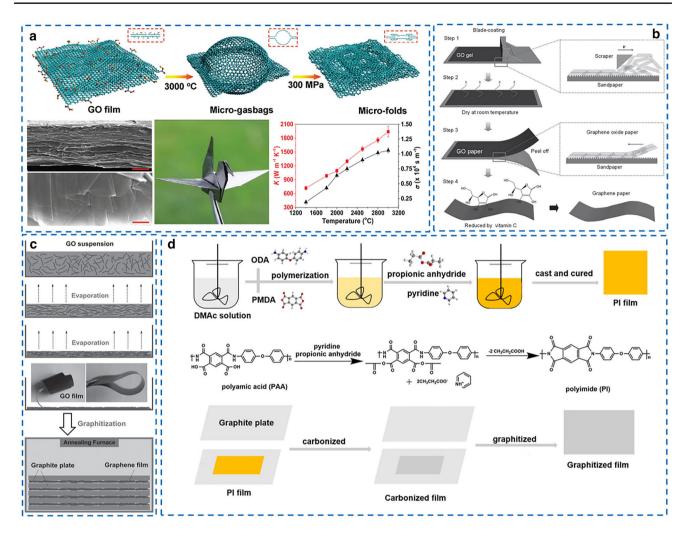


Fig. 7 Fabrication of thermally conductive all-carbon films. **a** Preparation process of RGO film with micro-folds via high-temperature treatment and hot compression. Reproduced with permission from Ref. [14]. Copyright 2017, Wiley–VCH. **b** Preparation process of RGO film via blade coating and vitamin C reduction Reproduced with permission from Ref. [88]. Copyright 2017, Wiley–VCH. **c** Preparation process of RGO film by the evaporation of GO suspension and followed graphitization process. Reproduced with permission from Ref. [2] Copyright 2014, Wiley–VCH. **d** Preparation process of graphitized PI film by graphitization process of pure PI. Reproduced with permission from Ref. [102]. Copyright 2021, Elsevier

RGO/carbon fiber (CF) film [103], CNT film [99] and carbon nanoring(CNR)/RGO hybrid films [104], have also been developed by vacuum filtration, but they show lower *k* values than RGO films.

3.3 Carbon/Polymer Composite Films

As mentioned above, all-carbon films with promising inplane k have developed in the recent years, but they usually exhibit brittle and stiff features, which overshadow their industrial-scale applications [64, 109, 110]. Therefore, polymer component is generally introduced to enhance the toughness and flexibility of carbon films, such as PVA, natural rubber, silicone rubber, NFC and cellulose nanocrystals [111]. Among those polymer components, NFC, an ecofriendly and biodegradable polymer extracted from abundant natural cellulose resources [112, 113] shows more promising potential as surfactant to enable the favorable dispersion of fillers in aqueous solution and additive to improve the flexibility of the resulted films. However, the poor thermal resistance, complicated fabrication process and high cost of NFC are detrimental to its applications. Considering practical application requirements, PI and silicone rubber matrix





127 Page 14 of 34 Nano-Micro Lett. (2022) 14:127

Table 4 The summary of thermally conductive carbon/polymer composite films with high in-plane k

| Filler | Matrix | Fabrication method | Filler loading | In-plane k (W (mK) ⁻¹) | Measure- ment method | Flexibility and toughness | Refs. |
|----------------------------------|--|--|----------------|------------------------------------|----------------------------|--|------------|
| RGO/nanodiamond | NFC | Vacuum filtration | 10 wt% | 14.35 | LFT | Elongation at break of 4.26% | 2020 [118] |
| RGO | NFC | LBL assembly | 1 wt% | 12.6 | LFT | Elongation at break of 1.5%; 500 bend- ing cycles | 2017 [119] |
| Silver nanoparticles (AgNPs)@RGO | NFC | Vacuum filtration | 9.6wt% | 27.55 | LFT | - | 2020 [120] |
| AgNPs@GNPs | PVA | Solution casting and uniaxially stretching | 10 wt% | 8.45 | LFT | - | 2020 [121] |
| Fluorinated graphene | PVA | Vacuum filtration | 93 wt% | 61.3 | LFT | Elongation at break of 5.7% | 2019 [117] |
| RGO | PVA | Solution casting | 5 wt% | 4.9 | LFT | Withstanding folding different shapes; Elongation at break of 180% | 2021 [122] |
| MgO@RGO | NFC | Vacuum filtration and hot compression | 20wt% | 7.45 | LFT | _ | 2020 [123] |
| GNPs | NFC | Vacuum filtration | 75wt% | 59.46 | LFT | Elongation at break of 0.7% | 2017 [124] |
| Fluorinated CNTs | NFC | Vacuum filtration | 35 wt% | 14.1 | LFT | withstanding folding deformations; Elongation at break of 5.2% | 2018 [112] |
| RGO | Silicon rubber | Spin-assisted LBL | 2.53 wt% | 2.03 | LFT | Elongation at break of 325% | 2018 [116] |
| RGO | PI | Solution casting | 93 wt% | 1352 | LFT | 2000 bending cycles | 2019 [125] |
| RGO@carbon nitride | PI | Solution casting | 10 wt% | 6.08 | LFT | Withstanding folding deformations | 2021 [126] |
| graphite | Poly(p-phe- nylene-2,6-ben- zobisoxazole) nanofiber | Solution casting | 90 wt% | 179.8 | LFT | Elongation at break of 24.3%; 10,000 bending cycles; toughness of 38.5 MJ/m ³ | 2021 [127] |
| RGO | NR | Solution casting | 38.54 vol% | 20.84 | LFT | 10,000 bending cycles | 2019 [128] |

with excellent mechanical property, high-temperature resistance and low dielectric content are more enticing candidates for commercial applications [114].

Table 4 shows the summary of thermally conductive carbon/polymer composite films with high in-plane k. One can see that the introduction of polymer greatly reduces the k of all-carbon films, and the in-plane k of most of carbon/polymer-based films is in the range of 5–300 W (mK)⁻¹. For example, as shown in Fig. 8a, Song et al. [115] reported a phenylphosphonic acid @GNPs (PPA@GNPs)/PVA film using modified GNPs and PVA multilayered films fabricated by a LBL assembly approach, and the resultant films

exhibited a high in-plane k of 82.4 W (mK)⁻¹, high flexibility and high tensile strength of 259 MPa. PPA was chosen as a surface modifier for GNPs filler to enhance the hydrophilicity and fire retardance. Similarly, in Fig. 8b, Zhang et al. [116] used spin-assisted LBL assembly method to fabricate RGO/silicone rubber films with an in-plane k of 2.03 W (mK)⁻¹. The films with excellent mechanical flexibility and high stretchability can return to the original shape after unloading and be twisted to any shape. Recently, Wu et al. [117] fabricated a fluorinated graphene/PVA film with 93 wt% fluorinated graphene, and the in-plane k of films can reach up to 61.3 W (mK)⁻¹. In summary, the introduction

Nano-Micro Lett. (2022) 14:127 Page 15 of 34 127

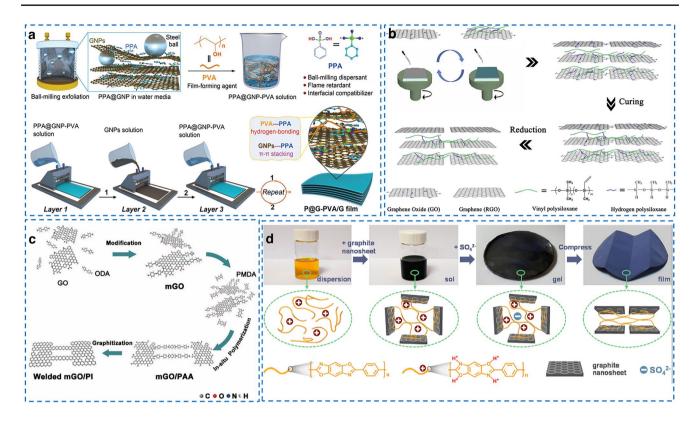


Fig. 8 Fabrication of thermally conductive carbon/polymer composite films with high in-plane *k*. **a** Fabrication of PPA@GNPs/PVA films using LBL assembly approach. Reproduced with permission from Ref. [115]. Copyright 2021, Wiley–VCH. **b** Fabrication of silicone rubber/RGO films using spin-assisted LBL assembly method Reproduced with permission from Ref. [116]. Copyright 2018, Elsevier. **c** Fabrication of RGO/PI films using "modified welding" method. Reproduced with permission from Ref. [125]. Copyright 2019, American Physical Society. **d** Fabrication of poly(p-phenylene-2,6-benzobisoxazole) nanofiber/graphite film using a sol–gel film transformation approach. Reproduced with permission from Ref. [127]. Copyright 2021, Elsevier

of polymer component into all-carbon films can effectively enhance the flexibility, but inevitably destroy the thermal transport pathways constructed by aligning two-dimensional carbon fillers and greatly reduce the k.

To simultaneously enhance the flexibility and k of carbon/polymer composite films, Yang et al. [125] developed a "modified welding" method to fabricate RGO/PI films, as shown in Fig. 8c. First, the GO sheets were modified by PI precursors via a grafting-to strategy to deliver active sites for further in situ polymerization of poly amic acid (PAA). After graphitization and imidization, PAA was converted to PI on the surface of RGO sheets, and the inplane k of resultant RGO/PI films can reach up to 1352 W (mK)⁻¹, 92.3% higher than that of pristine RGO films. Moreover, in Fig. 8d, Wang et al. [127] used poly(p-phenylene-2,6-benzobisoxazole) nanofiber to modify graphite film and found that the aligned graphite and robust 3D nanofiber network not only endows the modified graphite

film with excellent mechanical property, but also leads to a promising in-plane k of 179.8 W (mK)⁻¹. These reports provided feasible routes to improve the toughness of films and keep their excellent thermal conduction property simultaneously and demonstrated that maintaining perfect carbon filler pathway and constructing flexible polymer network is the key to obtain high-performance carbon/polymer composite films.

3.4 Ceramic/Polymer Composite Films

In addition to carbon-based fillers, owing to the high intrinsic k of 220–420 W (mK)⁻¹ [129], excellent electrical insulation, structure stability and antioxidant performance, BN has been a highly valued thermally conductive filler for the fabrication of thermal management materials [130]. Akin to NG, BN presents layered sp²-bonded hexagonally packed sheet structure. However, the valence electrons in NG are





127 Page 16 of 34 Nano-Micro Lett. (2022) 14:127

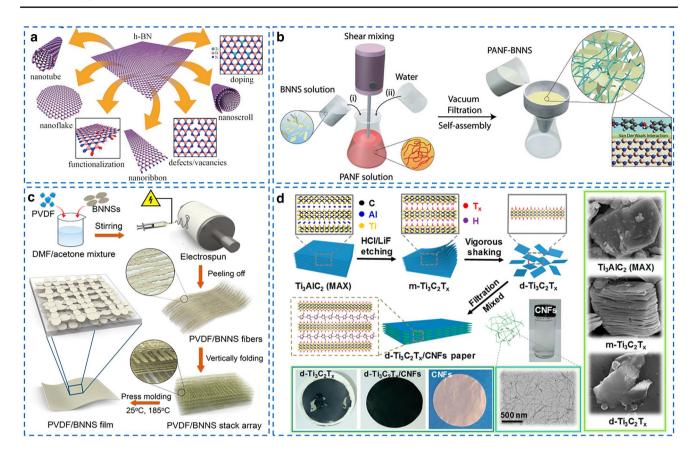


Fig. 9 Fabrication of thermally conductive ceramic/polymer composite films with high in-plane *k*. **a** Possible configurations derived from BN. Reproduced with permission from Ref. [134]. Copyright 2021, Wiley–VCH. **b** Preparation process of the BNNS/PI nanofibers films using vacuum filtration method. Reproduced with permission from Ref. [138]. Copyright 2019, Wiley–VCH. **c** Preparation process of the BNNS/ PVDF films using electrospinning method. Reproduced with permission from Ref. [139]. Copyright 2019, American Chemical Society. **d** Preparation process of the MXene/NFC films using vacuum filtration method. Reproduced with permission from Ref. [140]. Copyright 2018, American Chemical Society

set in a conjugated system, which makes it an electron conductor, while the presence of two atoms with different electronegativities (2.04 for boron and 3.04 for nitrogen) endows BN partial ionic character, conferring to electron insulating properties [131]. These features make BN-based fillers superb candidates for thermally conductive materials in many industrial occasions where electrical insulation is required [132, 133].

As shown in Fig. 9a, BN is very versatile and conformable in various geometric patterns, which can be exfoliated/transferred to BN nanosheets (BNNS), BN spherical nanoparticles, BN nanoribbons, BN nanoscroll, and BN nanotubes (BNNT) via ultrasonication, liquid exfoliation, plasma treatment and CVD method [134]. Using MD simulation, Zhu et al. [135] found that the order of thermal conductivity enhancing effectiveness of BN-based nanofillers

is ranked as BNNS > BNNT > BN nanoparticle. Thus, BNNS fillers have been widely used to enhance the k of polymer. For example, Lu et al. [136] proposed a mechanochemical method to facilitate the exfoliation of bulk BN and covalent bond formation with PI chains, which strongly enhanced the interfacial affinity and in-plane orientation of BNNS filler in BN/PI films. The resultant films exhibited an in-plane k of 14.7 W (mK) $^{-1}$ with 20 wt% BNNS filler. Similarly, Lin et al. [137] developed a microfluidization approach to obtain exfoliated BNNS with a high aspect ratio of 1500 and then utilized these BNNS to fabricate foldable BNNS/ PVA films with high in-plane k of 67.6 W (mK) $^{-1}$.

Of note, owing to the stiffness and fragile property of ceramic fillers, it is troublesome to fabricate all-ceramicbased films. Thus, a polymer component is also needed to

Table 5 The summary of thermally conductive ceramic/polymer composite films

| filler | Matrix | Fabrication method | Filler loading | In-plane k (W $(mK)^{-1}$) | Measure- ment method | Flexibility and toughness | Refs. |
|-------------------------------------|--|---------------------------|------------------------------|-------------------------------|----------------------------|---|------------|
| BNNS | PI | Hot compression | 12.4 vol% | 4.25 | LFT | _ | 2020 [142] |
| BN/GO | PI | Solvent casting | 1 wt% GO and 20 wt% BN | 11.20 | LFT | - | 2020 [143] |
| BN | PI | Mechanochemical method | 20 wt% | 14.7 | LFT | Elongation at break of 25.9% | 2021 [136] |
| Carbon nitride nanosheets | PI | Solvent casting | 20 wt% | 2.04 | LFT | Withstanding folding deformations | 2020 [147] |
| BNNS | SiO ₂ @NFC | Vacuum filtration | 7 wt% | 10.88 | LFT | Elongation at break of 10% | 2021 [144] |
| BN | Poly(vinylidene fluoride) | Solvent casting | 40 wt% | 18.4 | LFT | Breakdown strength of 96.7 kV/mm | 2020 [145] |
| BN | Poly(p-phenylene benzobisoxazole) microfiber | Sol – gel film conversion | 80 wt% | 214.2 | LFT | Elongation at break of 80%; toughness of 100 MJ/m ³ | 2020 [146] |
| Nanodiamond@ BNNS | PVA | Solvent casting | 30 wt% | 15.49 | LFT | - | 2020 [148] |
| BNNS | Ethylene–vinyl acetate copolymer (EVA) | Vacuum filtration | 50 wt% | 13.2 | LFT | Withstanding folding different shapes; 5000 bending cycles | 2020 [149] |
| BN | PVA | Vacuum filtration | 90 wt% | 120 | LFT | _ | 2017 [150] |
| BN | NFC | Vacuum filtration | 50 wt% | 145.7 | LFT | Withstanding folding deformations | 2014 [18] |
| BNNS | PVA | Vacuum filtration | 83 wt% | 67.6 | LFT | Withstanding folding different shapes; 2000 bending cycles | 2021 [137] |
| BNNT | Aramid nanofiber + polyeth- yleneimine (PEI) | Vacuum filtration | 15 wt% | 9.91 | LFT | Elongation at break of 12.8%; | 2021 [151] |
| Carbon nitride nanosheets | PI | Vacuum filtration | 20 wt% | 2.04 | LFT | Withstanding folding deformations | 2020 [147] |
| MXene | PVA | Multilayered casting | 19.5 wt% | 4.57 | LFT | Withstanding bend- ing | 2020 [152] |
| MXene | NFC | Vacuum filtration | 30 wt% | 22.43 | LFT | Toughness of 1.0 MJ/m ³ ; with- standing folding different shapes | 2021 [153] |
| MXene/BNNS | NFC | Vacuum filtration | 70 wt% | 19.97 | LFT | _ | 2021 [154] |
| BNNS@Al ₂ O ₃ | Silicone rubber | Shear coating | 30 wt% | 2.78 | LFT | Elongation at break of 91% | 2021 [114] |

facilitate the uniform dispersion of ceramic fillers in solvents and to enhance the linking between adjacent ceramic fillers. Table 5 shows the summary of thermally conductive ceramic/polymer composite with high in-plane k. The ceramic/polymer composite films with high in-plane k and

excellent insulating performance have been fabricated by many methods, including doctor blading [141], hot compression [142], solvent casting [143] and vacuum filtration [144]. Specifically, as shown in Fig. 9b, Ajayan et al. [138] fabricated a multifunctional film by integrating PI nanofibers





127 Page 18 of 34 Nano-Micro Lett. (2022) 14:127

In-plane k (W (mK)⁻¹)

50-3000

Low k; high fillers loading need; high ITR at 1-200

Low cost; easy fabrication; electrical insula-

Flexible polymer loaded with ceramic-based

Ceramic/polymer composite films

fillers such as BN and Al₂O₃

Flexible polymer loaded with carbon-based

fillers such as graphite and graphene

tion; high toughness; good antioxidant

performance

Low cost; easy fabrication; high toughness

the filler/polymer interfaces

No electrical insulation; high ITR at the

filler/polymer interfaces

with BNNS via vacuum-assisted LBL infiltration method, and the resulting films exhibited a high k of 2.4 W $(mK)^{-1}$, good dielectric breakdown strength of 292 MV m⁻¹ and high thermal stability (glass transition temperature of about 280 °C and degradation temperature of about 520 °C). As shown in Fig. 9c, Huang et al. [139] used electrospinning technique to prepare BNNS/polyvinylidene fluoride(PVDF) films with a high in-plane k of 16.3 W $(mK)^{-1}$ and outstanding flexibility, in which BNNS fillers were aligned and interconnected along the in-plane direction of films. Similarly, Zhu et al. [145] reported a PVDF/BN films with intercalated sandwich structure fabricated by a LBL coating method, showing a high in-plane k of 18.4 W $m^{-1}K^{-1}$ and breakdown strength of 96.7 kV mm⁻¹ at a filler content of 40 wt%. Moreover, Wang et al. [146] developed a sol-gel film conversion method to fabricate BN/poly(pophenylene benzobisoxazole) films with outstanding in-plane k of 214.2 W $(mK)^{-1}$ with the help of poly(pophenylene benzobisoxazole) nanofiber and the resultant films showed plastic-like ductility of 80%, ultrahigh toughness of 100 MJ m⁻³ and high fatigue resistance.

In comparison with BN fillers, other commonly used ceramic fillers, such as aluminum oxide (Al₂O₃) and silicon oxide (SiO₂), show relatively lower intrinsic k [63], but have also been broadly adopted by industrial community because of their low cost [53, 155]. Recently, owing to the excellent conductivity, high charge storage capability and water dispersibility, MXene fillers have caught great enthusiasm in the fields of electromagnetic absorption, energy storage and electrocatalysis [85, 156–159]. Although MXene shows low intrinsic k compared with other two-dimensional fillers [152], MXene-based thermally conductive films have also been examined. The first-principle simulation demonstrated that the intrinsic k of MXene fillers is in the range of $54.3-104.7 \text{ W } (\text{mK})^{-1} [160]$. Figure 9d shows the typical preparation process of MXene/NFC films via the vacuum filtration method. MXene/NFC films with an in-plane k of 22.43 W (mK)⁻¹ [153], Mxene/BNNS/NFC films with an in-plane k of 19.91 W $(mK)^{-1}$ [154], MXene/PVA films with an in-plane k of 4.57 W $(mK)^{-1}$ [152] and GO/MXene films with an in-plane k of 26.49 W $(mK)^{-1}$ [161] have been reported. However, the preparation of MXene involves harsh and toxic chemical etching routes and usually exhibits poor thermal stability and low intrinsic k, which greatly limited their industrial thermal management applications [162, 163].

High cost; complicated fabrication process; High cost; brittle; no electrical insulation; complicated fabrication process Disadvantages low kNo fillers need; electrical insulation; excellent mechanical properties; low density Promising k; high conductivity Advantages stretching or adjusting the molecules interhe alignment of polymer chains through temperatures and hot compressing; PI Thermal annealing of GO films at high graphitization at high temperatures actions of polymer Characteristics Pure polymer films All-carbon films

Fable 6 The comparison of characteristics, advantages and disadvantages of four kind of flexible thermally conductive films

Carbon/polymer composite films

Nano-Micro Lett. (2022) 14:127 Page 19 of 34 127

3.5 Comparison of Flexible Thermally Conductive Films

Table 6 gives the comparison of the characteristics, advantages and disadvantages of four kind of flexible thermally conductive films. One can see that all-carbon films show the highest k, while the disadvantages of all-carbon films is also noteworthy, including high cost, brittle, no electrical insulation and complicated fabrication process. The greatest advantage of intrinsically thermally conductive pure polymer films is no filler to need, while translating such superhigh k in nanofilms into bulk polymers presents a major challenge in practical fabrication, and the fabrication process of these films is too complicated. Thermally conductive carbon/polymer and ceramic/polymer composite films with advantages of low cost, high toughness and easy fabrication have present potential application in thermal management, while the low k greatly limited their thermal dissipation ability, especially for ceramic/polymer composite films.

3.6 Strategies to Reduce ITR

High ITR and strong phonon scattering at the interfaces (filler/filler, polymer/polymer and filler/polymer) are the main bottlenecks hindering the effective enhancement of k of thermally conductive materials [164, 165]. When the filler loading is low, the ITR between filler and polymer matrix is the dominating factor which influences the k of composites,

while when the filler network structures are formed at high loadings, the primary influencing factor turns to the ITR between filler and filler [166]. Non-equilibrium Green's function calculation results suggested that interfaces with strong interfacial bonding strength and smaller interfacial lattice mismatch give low ITR [167]. Table 7 shows the summary of previously reported works focusing on reducing ITR. Effective strategies to reduce ITR mainly include chemistry modification of filler surface [168], construction of covalent bond between filler/polymer and filler/filler [169, 170], coating polymer layer on the surface of fillers [171], and design of "bridge" structure between filler/polymer and filler/filler using nanoparticles [172]. Figure 10 presents the schematic presentation of these strategies.

Many studies have proved that rational chemistry modification of fillers including covalent and non-covalent functionalization can enhance the interface compatibility of filler/polymer and improve the dispersity of fillers, and the introduced chemical functions can effectively connect the vibrational phonon spectra of polymer to thermally conductive fillers (Fig. 10a) [179, 181]. For example, Ding et al. [182] studied the effect of functionalization degree of BNNS by isopropanol on the k of PI films and found that optimized interfacial interaction between filler/polymer is beneficial to the k improvement. Similarly, Bai et al. [183] used three divergent amines of ortho-phenylenediamine, meta-phenylenediamine and para-phenylenediamine to functionalize BN surface, signifying the significance of covalent interaction of -NH₂ with BN as well as strong hydrogen bonding

Table 7 The summary of previously reported works to reduce ITR

| Matrix | Filler | Strategy | Method | k enhancement (%) | Refs. |
|--------|---------|--|--|-------------------|------------|
| PVA | BN | Polymer coating | PDA coating | 21 | 2015 [141] |
| PVA | BNNS | Polymer coating | PDA coating | 23 | 2019 [171] |
| HDPE | BNNT | Polymer coating | PE coating | ~30 | 2018 [173] |
| PS | BN | Polymer coating | PS coating | 78 | 2017 [174] |
| NFC | BNNTS | Constructing "bridge" structure | AgNPs coating | 62 | 2018 [175] |
| BC | GNPs | Constructing "bridge" structure | AgNPs coating | 40 | 2020 [176] |
| Epoxy | GNPs | Constructing "bridge" structure | Al ₂ O ₃ coating | ~10 | 2016 [177] |
| NFC | BNNS | Chemistry modification of filler surface | Enhancing H-bonding interaction | 98 | 2018 [168] |
| Epoxy | BNNS | Chemistry modification of filler surface | Enhancing interface compatibility | 17 | 2014 [178] |
| Epoxy | GNPs | Chemistry modification of filler surface | Enhancing interface compatibility | 30 | 2020 [179] |
| PI | RGO | Covalent bond linking | C-N-C bonds linking | 30 | 2021 [169] |
| PI | GO | Covalent bond linking | C-N-C bonds linking | 152 | 2013 [180] |
| NR | CNTs/BN | Covalent bond linking | C-N-C bonds linking | 83 | 2020 [170] |





127 Page 20 of 34 Nano-Micro Lett. (2022) 14:127

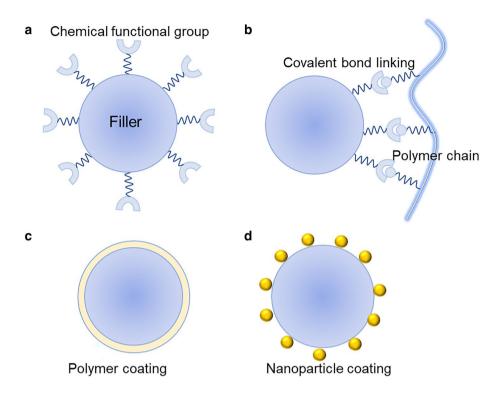


Fig. 10 Effective methods to reduce the ITR. a chemistry modification of filler surface, b constructing covalent bonds between filler and polymer or filler and filler, c coating polymer layer on the surface of fillers, and d constructing "bridge" structure using nanoparticles

with thermoplastic polyurethane (TPU) matrix. The aminefunctionalized BN filled TPU composites exhibited higher k than pristine BN filled counterparts.

However, MD simulation results showed that functionalized CNTs possessed lower k compared to pure CNTs, and the k decreased with the increase of functional group content [184]. Wong et al. [185] studied the k of BN monolayers covalently connected with -OH and -O(CH₂)₄CH₃ groups and found that the intrinsic k of functional BN was significantly reduced with increasing loading of functional groups. Therefore, the key point for chemistry modification of fillers is how to simultaneously import desired functional groups but retain the intact crystal lattice of thermally conductive fillers [186]. More interestingly, Fu et al. [168] developed an edge-selective hydroxylation method to modify BNNS fillers, which simultaneously retained the perfect crystal lattice of fillers and enhanced the interface compatibility between NFC matrix and BNNS. The resultant BNNS-OH/ NFC films showed a k enhancement of 98% compared to BNNS/NFC films.

Commonly used approaches to construct covalent bond connection mainly include a two-step method of filler activation with functional surface groups (e.g., -OH and -NH₂), followed by the reaction with polymer chains [173] (Fig. 10b). For example, Gu et al. [169] used C-N–C bonds to connect PI matrix and RGO and improve the interface compatibility. When the filler loading was 15 wt%, the inplane k of RGO- NH₂/PI films reached up to 7.13 W (mK)⁻¹, significantly higher than that of RGO/PI films at the same filler loading (5.5 W (mK)⁻¹). Similarly, Lu et al. [170] reported a BN/CNTs/NR composite with the k of 1.34 W (mK)⁻¹, and the BN and CNTs filler in the composites are connected by covalent bonds via the reaction of -COOH and -NH₂ groups, which shows significant contribution to reducing filler/filler ITR and phonon scattering.

Coating nanoscale polymer thin film on the surface of fillers, including polydopamine (PDA) coating [141], PE coating [173], polystyrene (PS) coating [174], glycidyl methacrylate (GMA) coating [180] and polymethyl methacrylate (PMMA) coating [187], is another effective strategy to enhance the interfacial interaction between filler/polymer and enhance filler dispersion (Fig. 10c). For example, Tseng et al. [180] used glycidyl methacrylate (GMA) to graft-modify GO to fabricate g-RGO/PI films

Nano-Micro Lett. (2022) 14:127 Page 21 of 34 127

to enhance the compatibility between filler/polymer. When the amount of g-GO was 10 wt%, the in-plane k of g-RGO/PI films was improved to 0.81 W (mK)⁻¹, much higher than 0.32 W (mK)⁻¹ for GO/PI films with the same content of fillers. Owing to the strong π - π interaction between PDA and fillers, fillers such as BN, graphene and CNTs with conjugate structure, can be effectively modified via dopamine chemistry [141]. Thus, PDA coating on filler surface is quite effective to increase the interfacial compatibility between filler/polymer. For instance, Li et al. [171] fabricated a PDA@BNNS/PVA films with an in-plane k of 24.6 W (mK)⁻¹, 23% higher than that of BNNS/PVA films, in which the PDA layer self-polymerized from dopamine effectively enhanced the interfacial interaction between filler/polymer.

Many studies have demonstrated that constructing "bridge" structure between fillers/matrix or filler/filler through nanoparticles was another effective strategy to reduce the thermal resistance and increase the contact area to transport heat. Thus, AgNPs [52, 141], copper nanowires [25], Cu microparticles [188], nanodiamond [148] and Al₂O₃ nanoparticles [177] have been used as the "bridge" units to enhance the k of films. MD simulation also demonstrated that intimate contact and high overlap area can cause significant reduction in ITR [189]. For example, Sun et al. [166] developed an effective method to reduce ITR in BNNS/NFC films through constructing "AgNPs-bridge" between BNNS fillers, and the ITR between BNNNs fillers was reduced to 4.6×10^{-9} m²K W⁻¹ for AgNPs@BNNS/ NFC films from 1.8×10^{-8} m²K W⁻¹ for BNNS/NFC films. Besides, the "AgNPs-bridge" strategy has also been utilized in NFC/PVA [141], BNNTs/NFC [175] and BNNS/ silicon carbide nanowires/PVA [190] composites to reduce ITR, and the k enhancement is in the range of 20–60% [141, 175, 190].

The effective medium theory [191], modified Hashin–Shtrikman model [192], Foygel model [193] and modified medium approximation [194] have been widely used to calculate the ITR by analyzing experimental data of composites. For example, Zeng et al. [135] used Foygel model to calculate the ITR in AgNPs@BNNS/AgNW/epoxy composites (18.4 × 10⁻⁹ m²K W⁻¹) and BNNS/AgNW/epoxy composites (18.4 × 10⁻⁹ m²K W⁻¹), and their studies demonstrated that the ITR was reduced by improving the contact area and interconnection between

fillers. The used Foygel model is given by Eqs. (7) and (8) [27, 175, 195]:

$$k - k_m = k_0 \left[\frac{V_f - V_c}{1 - V_c} \right]^{\beta} \tag{7}$$

$$ITR = \left(k_0 L V_c^{\beta}\right)^{-1} \tag{8}$$

where k_m , k_0 , V_f , V_c , L and β are the k of the polymer matrix, k of filler network, volume fraction of fillers, percolation threshold of composites, average length of filler and conductivity exponent dependent on the aspect ratio of fillers, respectively [196].

Wu et al. [191] used the effective medium theory to calculate the ITR in BP-CNTs/NFC composites $(1.65 \times 10^{-9} \, \text{m}^2 \text{K W}^{-1})$ and found that the ITR was decreased to 1/39 of that of pure CNTs owing to that an effective heat conduction pathway was constructed with the addition of aminofunctionalized black phosphorene (BP-NH₂) capable of bridging the CNTs nanosheets via covalent bonds. The model can be given by Eqs. (9) and (10) [191, 197]:

$$k_{\text{in-plane}} = k_m \frac{2 + f\left[\frac{k_p}{k_m} \left(1 + (\cos \theta)^2\right)\right]}{2 - f\left[\frac{k_p h - k_m h - \text{ITR} k_p k_{pm}}{k_p h} \left(1 - (\cos \theta)^2\right)\right]}$$
(9)

$$f = \frac{w\rho_m}{w\rho_m + (1 - w)\rho_p} \tag{10}$$

where k_m , $k_{\text{in-plane}}$ and k_p are the k of the matrix, the composites in in-plane direction and the filler, respectively. h is the thickness of the composites, f is the volume fraction of the filler, w is the mass fraction of the filler, ρ_m is the density of the matrix, ρ_p is the density of the composites and θ is the orientation angle of filler in composites [191, 197].

4 Applications

The fabrication of flexible thermally conductive films with high in-plane k has become the research frontier, while the commercial applications of these films are still in their early stages of development [198]. Flexible thermally conductive films are suitable for applications where in-plane conduction and flexibility are critical, such as flexible heat spreaders, personal thermal management, energy storage devices and electrocaloric cooling devices [29, 199].





127 Page 22 of 34 Nano-Micro Lett. (2022) 14:127

4.1 Flexible Heat Spreader

Flexible films with high in-plane k can be used as lateral heat spreaders which can cool local hot spots by transferring heat through the basal plane of the films. Films with higher in-plane k than through-plane k can be realized most of the heat preferentially dissipate from the hot resource along in-plane direction while not affecting the neighboring devices [112]. Copper and aluminum films have been used as conventional heater spreaders in many industrial fields [200]. However, high density and easy corrosion make them unfavorable for some special applications such as aerospace applications [127]. Thin graphite-based heat spreaders with low density are a promising passive thermal solution for hot spot elimination on enclosure surfaces of electronics owing to their high in-plane k and low cost [200]. Flexible NG films and graphitized PI film are typical industrial heat spreaders which have been used in various electronics including touch panels, iPad, smartphones and LED modules [103].

In our previous work, the application of the thermally conductive films as flexible heat spreaders and electric substrates has been clarified by combining experimental data and finite element analysis simulation, confirming the significance of the in-plane k in thermal management of electronics [128]. Figure 11a shows that when the size of chip is smaller than that of flexible heat spreaders, the films with strong k anisotropy can spread the heat from a small hot spot of the chips to a larger area to make more efficient use of the thermal convection and radiation from the surface of heat spreader. As shown in Fig. 11b–c, the simulation results demonstrated that the equilibrium temperature of the chip using the anisotropic RGO/NR films with in-plane k of 20.84 W (mK)⁻¹ and through-plane k of 0.56 W (mK)⁻¹ is about 80 °C, which has dropped by about 15, 27 and 56 °C in comparison with the cases using isotropic films with k of 5, 3 and 1.5 W (mK)⁻¹, respectively [128].

Owing to the higher *k* of RGO films than that of graphite films, RGO heat spreaders show higher heat dissipation ability, and it has been reported that commercial RGO films have been used as flexible heat spreaders in the smartphone of "Mate 20" [87]. Recently, Song et al. [115] used phenylphosphonic acid@GNPs/PVA film as

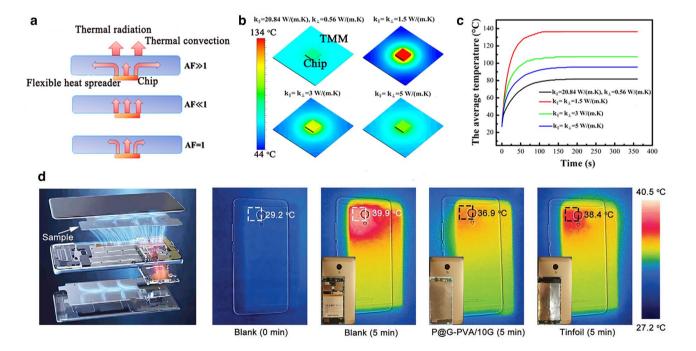


Fig. 11 a Schematic illustration of the thermal conduction of thermally conductive films with different anisotropic factors (AF, a ratio of inplane k to through-plane k), **b** the modeling of the temperature at t=360 s when using flexible heat spreader with different k, **c** the average temperature change of the chip with working time when using flexible heat spreader with different k. Reproduced with permission from Ref. [128]. Copyright 2019, American Chemical Society. **d** The thermal infrared images of smartphones under different working conditions when using phenylphosphonic acid@GNPs/PVA film and tinfoil as flexible heater spreader to cool smartphone. Reproduced with permission from Ref. [115]. Copyright 2021, Wiley-VCH

Nano-Micro Lett. (2022) 14:127 Page 23 of 34 127

flexible heater spreader to cool smartphone. As shown in Fig. 11d, without using the heater spreader, the backside temperature of the smartphone quickly rose from 29.2 to 39.9 °C after running large game program for 5 min. After integrating thermally conductive as-fabricated films and commercial tinfoil, the backside temperature of the smartphone was reduced to 36.9 and 38.4 °C, respectively. Similarly, Kim et al. [105] found that the temperature of high-power LED was 58 °C when using exfoliated graphene fluoride film as the heat spreader, much lower than that of commercial PI film of 118 °C. Lin et al. [137] used BNNS/PVA films as the heat spreader of high-power LED modules, and the results showed that BNNS/PVA films exhibited superior cooling efficiency compared to commercial flexible copper films. Moreover, Reis et al. [201] studied the heat dissipation ability of graphite films as heat spreader by attaching to acrylonitrile–butadiene–styrene copolymer (ABS) substate and found that both graphite films with in-plane k of 425 and 1000 W (mK)⁻¹ offered promising heat spreading and hot spot reduction abilities. Their results showed that the heat dissipation ability of graphite films was significantly better than that of copper and aluminum spreaders. In addition, RGO films and PI films can be hot-pressed together to fabricate flexible print circuit board with sandwich structure, which can reduce the chip temperature to be 10 °C lower than traditional print circuit board [95].

4.2 Personal Thermal Management

Human beings are sensitive to humidity and temperature of outside environment, and human body feels comfortable

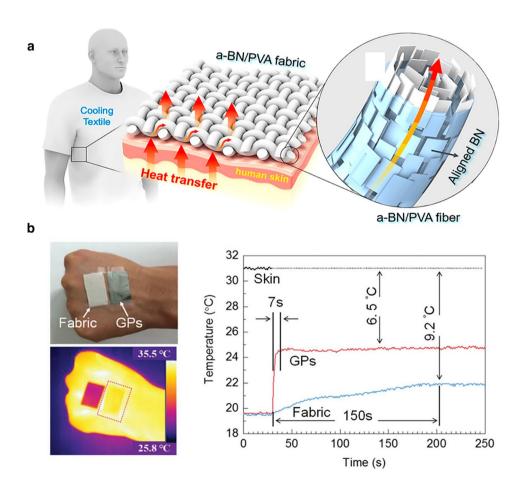


Fig. 12 a Schematic illustration of BNNS/PVA textile with high in-plane *k* used in personal thermal management Reproduced with permission from Ref. [204]. Copyright 2017, American Chemical Society. **b** Photograph, infrared image, and the corresponding response time and heating transfer of normal cotton fabric and graphene film placed on skin. Reproduced with permission from Ref. [88]. Copyright 2017, Wiley–VCH





127 Page 24 of 34 Nano-Micro Lett. (2022) 14:127

when the temperature is in the range of 23 to 26 °C and the relatively humidity is in the range of 30 to 55% [202]. Flexible thermally conductive films with excellent radiative heat dissipation can also be used in personal thermal management to adjust the temperature and humidity of body [203]. Wearable textiles with high k and excellent cooling effect can provide the building occupants with thermal comfort in hot weather or working surroundings via heat exchange between human body and environment [204, 205].

Considerable efforts of developing thermal regulation textiles with high in-plane k, such as graphene-coated polyester textiles [206], CNT-coated cotton textiles [207], AgNWcoated cotton textiles [208], BN/PI textile [209] and AgNW nonwoven/PI [210], have been made recently. For example, as presented in Fig. 12a, Hu et al. [204] reported a BNNS/ PVA textile with a high in-plane k for efficient personal thermal cooling, and the textile prepared by 3D printing technology can effectively remove the body-generated heat from the skin to the outside, showing a 55% enhancement in personal cooling efficiency compared to commercial cotton textiles. Similarly, as presented in Fig. 12b, Wang et al. [88] found that pure RGO films can also be used as high-efficiency personal thermal management materials to ensure safety and comfort of human body in complex environments without compromising breathability. The temperature gap between skin and RGO films showed a 2.7 °C reduction compared to normal fabrics.

4.3 Energy Storage Devices

A large amount of heat is generated during the charging/discharging process of electrochemical energy storage devices, which causes a rapid degradation of capacity and thermal runaway [13, 211, 212]. When Li-ion battery and supercapacitor are operated at high temperature, the softening of polymer separator is possible to cause electrical short circuit [213]. Thus, thermally conductive films can also be used as the thermal management materials in energy storage devices to dissipate excess heat [13, 214]. The research results demonstrated that BNNS composite membrane separator for Li-Ion battery can withstand an operating temperature up to 150 °C [213, 214]. For example, Hu et al. [215] developed a thermally conductive separator coated by BNNS to enhance the thermal stability of Li-Ion battery. A more homogeneous thermal distribution and uniform deposition/striping of Li

was achieved by incorporating BNNS, reducing the risk of dendritic growth of Li and enhancing cycling performance. Similarly, Ajayan et al. [138] utilized BNNS/polyaramid nanofibers films with high k, high microporosity and good wettability with organic solvents, as high-temperature Li-ion battery separator, and the results showed that cells presented no substantial loss in areal capacity after working at 120 °C for 5 cycles.

4.4 Electrocaloric Cooling Devices

Electrocaloric cooling devices, enabled by the discovery of the giant electrocaloric effect in dielectrics, represents a zero-global-warming-potential, environment-benign cooling alternative [216]. The low k of ferroelectric polymer such as poly(vinylidenefluoride-co-trifluoroethylene) (P(VDF-TrFE)) hinders their electrocaloric cooling property. Thus, Wang et al. [217] used BNNS to improve the dielectric breakdown strength and k of ferroelectric polymer-based pyroelectric films for electrocaloric cooling refrigerators, and found that higher in-plane k was helpful to achieve high cooling efficiency and colling power density of electrocaloric cooling devices. The introduction of thermally conductive nanofillers into ferroelectric polymer endowed the films with anisotropic k, which could facilitate the thermal transfer between electrocaloric cooling materials in one direction and suppress the conduction loss in other directions [216].

5 Conclusions and Outlooks

In this review, we survey the emerging research activities concerning flexible thermally conductive films, including intrinsic polymer films and polymer composite films with ultrahigh in-plane k, and their heat transfer mechanism and potential applications. Impressively, pure UHMWPE films with metal-like k of 63 W (mK) $^{-1}$, and RGO films with ultrahigh k of 1940 W (mK) $^{-1}$ have been fabricated. Compared with common thermally conductive materials, these thermally conductive films exhibited promising in-plane k, excellent flexibility, low thickness and outstanding mechanical strength, presenting great application potential in next-generation devices, such as on-skin electronics, personal thermal management and energy storage devices.

Nano-Micro Lett. (2022) 14:127 Page 25 of 34 127

Despite these great endeavors, several issues need to be considered for further development of the state-or-theart thermally conductive films. (1) UHMWPE nanofiber/ nanofilms with superhigh k have been achieved. However, translating such superhigh k in nanofiber/nanofilms into bulk polymers presents a major challenge in practical fabrication. Thus, further optimization of the synthesis and processing of intrinsically thermally conductive materials are required to fabricate bulk polymer films with large thickness. (2) The low k of thermally conductive polymer composite films still limited their practical application. In addition to reducing ITR and constructing effective thermal transport pathways, improving the quality of fillers (crystal structure, crystallization degree, defects) is another strategy to enhance the k of composite, which has been ignored. Therefore, more attention should be paid to the synthesis of thermally conductive fillers with high quality to reduce the defects and impurities which greatly degrade the intrinsic k of fillers. (3) Although various thermal technologies have been developed, a standardization agreement among the international scientific community and industrial community on how to measure in-plane k of films is also needed. (4) Considering practical application requirement of thermally conductive materials, in addition to k value, the electrical insulation, coefficient of thermal expansion, thermal stability, flame resistance and fatigue resistance are well-advised to be considered. (5) Artificial intelligence technologies such as the machine learning method can be conducted to study the design rules of highperformance thermally conductivity films, which can significantly reduce labor costs and material costs and shorten the development cycle. (6) The gap between laboratory-scale proof-of-concept demonstration and industrial application needs to be filled. The vacuum-assisted filtration is the most widely used method to fabricate flexible thermally conductivity films, and the promising results have been achieved in the enhancement of k, but the size limitation from this method still overshadows their further industrial-scale applications.

Acknowledgements This work was funded by the National Natural Science Foundation of China (NNSFC grant nos. 52103034, 51873126, 52175331 and 52003170) and Shandong Provincial Natural Science Foundation (ZR2021QE014, ZR2020ZD04).

Funding Open access funding provided by Shanghai Jiao Tong University.

Open Access This article is licensed under a Creative Commons Attribution 4.0 International License, which permits use, sharing,

adaptation, distribution and reproduction in any medium or format, as long as you give appropriate credit to the original author(s) and the source, provide a link to the Creative Commons licence, and indicate if changes were made. The images or other third party material in this article are included in the article's Creative Commons licence, unless indicated otherwise in a credit line to the material. If material is not included in the article's Creative Commons licence and your intended use is not permitted by statutory regulation or exceeds the permitted use, you will need to obtain permission directly from the copyright holder. To view a copy of this licence, visit http://creativecommons.org/licenses/by/4.0/.

References

- X. Xu, J. Chen, J. Zhou, B. Li, Thermal conductivity of polymers and their nanocomposites. Adv. Mater. 30(17), 1705544 (2018). https://doi.org/10.1002/adma.201705544
- B. Shen, W. Zhai, W. Zheng, Ultrathin flexible graphene film: an excellent thermal conducting material with efficient EMI shielding. Adv. Funct. Mater. 24(28), 4542–4548 (2014). https://doi.org/10.1002/adfm.201400079
- 3. R. Shrestha, P. Li, B. Chatterjee, T. Zheng, X. Wu et al., Crystalline polymer nanofibers with ultra-high strength and thermal conductivity. Nat. Commun. 9, 1664 (2018). https://doi.org/10.1038/s41467-018-03978-3
- H. Fang, S.L. Bai, C.P. Wong, Thermal, mechanical and dielectric properties of flexible BN foam and BN nanosheets reinforced polymer composites for electronic packaging application. Compos. Part A Appl. Sci. Manuf. 100, 71–80 (2017). https://doi.org/10.1016/j.compositesa.2017.04.018
- W. Dai, L. Lv, T. Ma, X. Wang, J. Ying et al., Multiscale structural modulation of anisotropic graphene framework for polymer composites achieving highly efficient thermal energy management. Adv. Sci. 8(7), 2003734 (2021). https://doi.org/ 10.1002/advs.202003734
- 6. H. Guo, R. Lv, S. Bai, Recent advances on 3D printing graphene-based composites. Nano Mater. Sci. **1**(2), 101–115 (2019). https://doi.org/10.1016/j.nanoms.2019.03.003
- W. Dai, L. Lv, J. Lu, H. Hou, Q. Yan et al., A paper-like inorganic thermal interface material composed of hierarchically structured graphene/silicon carbide nanorods. ACS Nano 13(2), 1547–1554 (2019). https://doi.org/10.1021/acsnano.8b07337
- 8. M. Qin, Y. Xu, R. Cao, W. Feng, L. Chen, Efficiently controlling the 3D thermal conductivity of a polymer nanocomposite via a hyperelastic double-continuous network of graphene and sponge. Adv. Funct. Mater. **28**(45), 1805053 (2018). https://doi.org/10.1002/adfm.201805053
- X. Wang, P. Wu, Preparation of highly thermally conductive polymer composite at low filler content via a self-assembly process between polystyrene microspheres and boron nitride nanosheets. ACS Appl. Mater. Interfaces 9(23), 19934–19944 (2017). https://doi.org/10.1021/acsami.7b04768
- 10. P. Min, J. Liu, X. Li, F. An, P. Liu et al., Thermally conductive phase change composites featuring anisotropic graphene





- aerogels for real-time and fast-charging solar-thermal energy conversion. Adv. Funct. Mater. **28**(51), 1805365 (2018). https://doi.org/10.1002/adfm.201805365
- Z. Zhu, C. Li, E. Songfeng, L. Xie, R. Geng et al., Enhanced thermal conductivity of polyurethane composites via engineering small/large sizes interconnected boron nitride nanosheets. Compos. Sci. Technol. 170, 93–100 (2019). https://doi.org/10.1016/j.compscitech.2018.11.035
- Y. Zhou, F. Liu, H. Wang, Novel organic-inorganic composites with high thermal conductivity for electronic packaging applications: a key issue review. Polym. Compos. 38(4), 803–813 (2017). https://doi.org/10.1002/pc.23641
- 13. Y. Lin, Q. Kang, H. Wei, H. Bao, P. Jiang et al., Spider web-inspired graphene skeleton-based high thermal conductivity phase change nanocomposites for battery thermal management. Nano-Micro Lett. **13**, 180 (2021). https://doi.org/10.1007/s40820-021-00702-7
- L. Peng, Z. Xu, Z. Liu, Y. Guo, P. Li et al., Ultrahigh thermal conductive yet superflexible graphene films. Adv. Mater. 29(27), 1700589 (2017). https://doi.org/10.1002/adma.20170 0589
- D. Wang, P. Song, C. Liu, W. Wu, S. Fan, Highly oriented carbon nanotube papers made of aligned carbon nanotubes. Nanotechnology 19(7), 075609 (2008). https://doi.org/10. 1088/0957-4484/19/7/075609
- 16. J. Wang, Y. Wu, Y. Xue, D. Liu, X. Wang et al., Super-compatible functional boron nitride nanosheets/polymer films with excellent mechanical properties and ultra-high thermal conductivity for thermal management. J. Mater. Chem. C 6(6), 1363–1369 (2018). https://doi.org/10.1039/c7tc04860b
- 17. Y. Wu, Y. Xue, S. Qin, D. Liu, X. Wang et al., BN nanosheet/polymer films with highly anisotropic thermal conductivity for thermal management applications. ACS Appl. Mater. Interfaces **9**(49), 43163–43170 (2017). https://doi.org/10.1021/acsami.7b15264
- 18. H. Zhu, Y. Li, Z. Fang, J. Xu, F. Cao et al., Highly thermally conductive papers with percolative layered boron nitride nanosheets. ACS Nano **8**(4), 3606–3613 (2014). https://doi.org/10.1021/nn500134m
- X. Wang, P. Wu, Aqueous phase exfoliation of two-dimensional materials assisted by thermoresponsive polymeric ionic liquid and their applications in stimuli-responsive hydrogels and highly thermally conductive films. ACS Appl. Mater. Interfaces 10(3), 2504–2514 (2018). https://doi.org/10.1021/acsami.7b15712
- N. Song, X. Hou, L. Chen, S. Cui, L. Shi et al., A green plastic constructed from cellulose and functionalized graphene with high thermal conductivity. ACS Appl. Mater. Interfaces 9(21), 17914–17922 (2017). https://doi.org/10.1021/acsami. 7b02675
- C. Yuan, B. Duan, L. Li, B. Xie, M. Huang et al., Thermal conductivity of polymer-based composites with magnetic aligned hexagonal boron nitride platelets. ACS Appl. Mater. Interfaces 7(23), 13000–13006 (2015). https://doi.org/10.1021/acsami.5b03007

- 22. S. Ronca, T. Igarashi, G. Forte, S. Rastogi, Metallic-like thermal conductivity in a lightweight insulator: solid-state processed ultra high molecular weight polyethylene tapes and films. Polymer 123, 203–210 (2017). https://doi.org/10.1016/j.polymer.2017.07.027
- X. Qian, J. Zhou, G. Chen, Phonon-engineered extreme thermal conductivity materials. Nat. Mater. 20(9), 1188–1202 (2021). https://doi.org/10.1038/s41563-021-00918-3
- Y. Xu, D. Kraemer, B. Song, Z. Jiang, J. Zhou et al., Nanostructured polymer films with metal-like thermal conductivity. Nat. Commun. 10, 1771 (2019). https://doi.org/10.1038/ s41467-019-09697-7
- C.P. Feng, L.Y. Yang, J. Yang, L. Bai, R.Y. Bao et al., Recent advances in polymer-based thermal interface materials for thermal management: a mini-review. Compos. Commun. 22, 100528 (2020). https://doi.org/10.1016/j.coco.2020.100528
- 26. J.P. Cao, J. Zhao, X. Zhao, F. You, H. Yu et al., High thermal conductivity and high electrical resistivity of poly (vinylidene fluoride)/polystyrene blends by controlling the localization of hybrid fillers. Compos. Sci. Technol. **89**, 142–148 (2013). https://doi.org/10.1016/j.compscitech.2013.09.024
- W. Qiu, W. Lin, Y. Tuersun, M. Ou, S. Chu, Ultra-flexible, dielectric, and thermostable boron nitride-graphene fluoride hybrid films for efficient thermal management. Adv. Mater. Interfaces 8(9), 2002187 (2021). https://doi.org/10.1002/admi.202002187
- Y. Guo, H. Qiu, K. Ruan, Y. Zhang, J. Gu, Hierarchically multifunctional polyimide composite films with strongly enhanced thermal conductivity. Nano-Micro Lett. 14, 26 (2021). https://doi.org/10.1007/s40820-021-00767-4
- T. Zhou, H. Wei, H. Tan, X. Wang, H. Zeng et al., Strongly anisotropic thermal conductivity and adequate breathability of bilayered films for heat management of on-skin electronics. 2D Mater. 5(3), 035013 (2018). https://doi.org/10.1088/ 2053-583/aabc19
- 30. Y. Guo, Y. Zhou, Y. Xu, Engineering polymers with metal-like thermal conductivity—present status and future perspectives. Polymer **233**, 124168 (2021). https://doi.org/10.1016/j.polymer.2021.124168
- X. Wang, M. Kaviany, B. Huang, Phonon coupling and transport in individual polyethylene chains: a comparison study with the bulk crystal. Nanoscale 9(45), 18022–18031 (2017). https://doi.org/10.1039/c7nr06216h
- H. Ma, Y. Ma, Z. Tian, Simple theoretical model for thermal conductivity of crystalline polymers. ACS Appl. Polym. Mater. 1(10), 2566–2570 (2019). https://doi.org/10.1021/acsapm.9b00605
- M. Morita, T. Shiga, Surface phonons limit heat conduction in thin films. Phys. Rev. B 103(19), 195418 (2021). https://doi.org/10.1103/PhysRevB.103.195418
- T. Zhang, X. Wu, T. Luo, Polymer nanofibers with outstanding thermal conductivity and thermal stability: fundamental linkage between molecular characteristics and macroscopic thermal properties. J. Phys. Chem. C 118(36), 21148–21159 (2014). https://doi.org/10.1021/jp5051639

Nano-Micro Lett. (2022) 14:127 Page 27 of 34 127

35. C. Lu, S.W. Chiang, H. Du, J. Li, L. Gan et al., Thermal conductivity of electrospinning chain-aligned polyethylene oxide (PEO). Polymer **115**, 52–59 (2017). https://doi.org/10.1016/j.polymer.2017.02.024

- L. Bai, X. Zhao, R.Y. Bao, Z.Y. Liu, M.B. Yang et al., Effect of temperature, crystallinity and molecular chain orientation on the thermal conductivity of polymers: a case study of PLLA. J. Mater. Sci. 53(14), 10543–10553 (2018). https:// doi.org/10.1007/s10853-018-2306-4
- 37. H.B. Cho, A. Konno, T. Fujihara, T. Suzuki, S. Tanaka et al., Self-assemblies of linearly aligned diamond fillers in polysiloxane/diamond composite films with enhanced thermal conductivity. Compos. Sci. Technol. **72**(1), 112–118 (2011). https://doi.org/10.1016/j.compscitech.2011.10.009
- X. Xie, K. Yang, D. Li, T.H. Tsai, J. Shin et al., High and low thermal conductivity of amorphous macromolecules. Phys. Rev. B 95(3), 035406 (2017). https://doi.org/10.1103/PhysR evB.95.035406
- D.G. Cahill, S.K. Watson, R.O. Pohl, Lower limit to the thermal conductivity of disordered crystals. Phys. Rev. B 46(10), 6131–6140 (1992). https://doi.org/10.1103/physrevb.46.6131
- W.P. Hsieh, M.D. Losego, P.V. Braun, S. Shenogin, P. Keblinski et al., Testing the minimum thermal conductivity model for amorphous polymers using high pressure. Phys. Rev. B 83(17), 174205 (2011). https://doi.org/10.1103/PhysRevB. 83.174205
- V. Rashidi, E.J. Coyle, K. Sebeck, J. Kieffer, K.P. Pipe, Thermal conductance in cross-linked polymers: effects of non-bonding interactions. J. Phys. Chem. B 121(17), 4600–4609 (2017). https://doi.org/10.1021/acs.jpcb.7b01377
- 42. G.H. Kim, D. Lee, A. Shanker, L. Shao, M.S. Kwon et al., High thermal conductivity in amorphous polymer blends by engineered interchain interactions. Nat. Mater. **14**(3), 295–300 (2015). https://doi.org/10.1038/nmat4141
- 43. X. Huang, C. Zhi, P. Jiang, Toward effective synergetic effects from graphene nanoplatelets and carbon nanotubes on thermal conductivity of ultrahigh volume fraction nanocarbon epoxy composites. J. Phys. Chem. C 116(44), 23812–23820 (2012). https://doi.org/10.1021/jp308556r
- C. Li, X. Long, E. Songfeng, Q. Zhang, T. Li et al., Magnesium-induced preparation of boron nitride nanotubes and their application in thermal interface materials. Nanoscale 11(24), 11457–11463 (2019). https://doi.org/10.1039/c9nr03915e
- F. Jiang, X. Cui, N. Song, L. Shi, P. Ding, Synergistic effect of functionalized graphene/boron nitride on the thermal conductivity of polystyrene composites. Compos. Commun. 20, 100350 (2020). https://doi.org/10.1016/j.coco.2020.04. 016
- Z. Liang, Y. Pei, C. Chen, B. Jiang, Y. Yao et al., General, vertical, three-dimensional printing of two-dimensional materials with multiscale alignment. ACS Nano 13(11), 12653–12661 (2019). https://doi.org/10.1021/acsnano.9b04202
- 47. X. Zeng, J. Sun, Y. Yao, R. Sun, J.B. Xu et al., A combination of boron nitride nanotubes and cellulose nanofibers for the preparation of a nanocomposite with high thermal

- conductivity. ACS Nano **11**(5), 5167–5178 (2017). https://doi.org/10.1021/acsnano.7b02359
- V. Singh, T.L. Bougher, A. Weathers, Y. Cai, K. Bi et al., High thermal conductivity of chain-oriented amorphous polythiophene. Nat. nanotechnol. 9(5), 384–390 (2014). https:// doi.org/10.1038/nnano.2014.44
- 49. C.P. Feng, L. Bai, R.Y. Bao, Z.Y. Liu, M.B. Yang et al., Electrically insulating POE/BN elastomeric composites with high through-plane thermal conductivity fabricated by two-roll milling and hot compression. Adv. Compos. Hybr. Mater. 1(1), 160–167 (2017). https://doi.org/10.1007/ s42114-017-0013-2
- C.P. Feng, L. Bai, Y. Shao, R.Y. Bao, Z.Y. Liu et al., A facile route to fabricate highly anisotropic thermally conductive elastomeric POE/NG composites for thermal management. Adv. Mater. Interfaces 5(2), 1700946 (2018). https://doi.org/ 10.1002/admi.201700946
- C.P. Feng, S.S. Wan, W.C. Wu, L. Bai, R.Y. Bao et al., Electrically insulating, layer structured SiR/GNPs/BN thermal management materials with enhanced thermal conductivity and breakdown voltage. Compos. Sci. Technol. 167, 456–462 (2018). https://doi.org/10.1016/j.compscitech.2018.08.039
- 52. Y. Guo, X. Yang, K. Ruan, J. Kong, M. Dong et al., Reduced graphene oxide heterostructured silver nanoparticles significantly enhanced thermal conductivities in hot-pressed electrospun polyimide nanocomposites. ACS Appl. Mater. Interfaces 11(28), 25465–25473 (2019). https://doi.org/10.1021/acsami.9b10161
- H. Chen, V.V. Ginzburg, J. Yang, Y. Yang, W. Liu et al., Thermal conductivity of polymer-based composites: fundamentals and applications. Prog. Polym. Sci. 59, 41–85 (2016). https://doi.org/10.1016/j.progpolymsci.2016.03.001
- 54. G. Yang, H. Yi, Y. Yao, C. Li, Z. Li, Thermally conductive graphene films for heat dissipation. ACS Appl. Nano Mater. **3**(3), 2149–2155 (2020). https://doi.org/10.1021/acsanm. 9b01955
- X. Huang, C. Zhi, Y. Lin, H. Bao, G. Wu et al., Thermal conductivity of graphene-based polymer nanocomposites. Mater. Sci. Eng. R Rep. 142, 100577 (2020). https://doi.org/ 10.1016/j.mser.2020.100577
- Y. Guo, K. Ruan, X. Shi, X. Yang, J. Gu, Factors affecting thermal conductivities of the polymers and polymer composites: a review. Compos. Sci. Technol. 193, 108134 (2020). https://doi.org/10.1016/j.compscitech.2020.108134
- N. Burger, A. Laachachi, M. Ferriol, M. Lutz, V. Toniazzo et al., Review of thermal conductivity in composites: mechanisms, parameters and theory. Prog. Polym. Sci. 61, 1–28 (2016). https://doi.org/10.1016/j.progpolymsci.2016.05.001
- 58. F. Kargar, Z. Barani, R. Salgado, B. Debnath, J.S. Lewis et al., Thermal percolation threshold and thermal properties of composites with high loading of graphene and boron nitride fillers. ACS Appl. Mater. Interfaces **10**(43), 37555–37565 (2018). https://doi.org/10.1021/acsami.8b16616
- M. Shtein, R. Nadiv, M. Buzaglo, K. Kahil, O. Regev, Thermally conductive graphene-polymer composites: size,





- percolation, and synergy effects. Chem. Mater. **27**(6), 2100–2106 (2015). https://doi.org/10.1021/cm504550e
- Y. Su, J.J. Li, G.J. Weng, Theory of thermal conductivity of graphene-polymer nanocomposites with interfacial Kapitza resistance and graphene-graphene contact resistance. Carbon 137, 222–233 (2018). https://doi.org/10.1016/j.carbon.2018. 05.033
- Y. Wu, K. Ye, Z. Liu, B. Wang, C. Yan et al., Cotton candytemplated fabrication of three-dimensional ceramic pathway within polymer composite for enhanced thermal conductivity. ACS Appl. Mater. Interfaces 11(47), 44700–44707 (2019). https://doi.org/10.1021/acsami.9b15758
- 62. W. Zhao, J. Kong, H. Liu, Q. Zhuang, J. Gu et al., Ultrahigh thermally conductive and rapid heat responsive poly(benzobisoxazole) nanocomposites with self-aligned graphene. Nanoscale **8**(48), 19984–19993 (2016). https://doi.org/10.1039/c6nr06622d
- 63. H. Yan, X. Dai, K. Ruan, S. Zhang, X. Shi et al., Flexible thermally conductive and electrically insulating silicone rubber composite films with BNNS@Al₂O₃ fillers. Adv. Compos. Hybr. Mater. **4**(1), 36–50 (2021). https://doi.org/10.1007/s42114-021-00208-1
- 64. F. Wei, C.P. Feng, J. Yang, L.Y. Yang, L. Bai et al., Scalable flexible phase change materials with a swollen polymer network structure for thermal energy storage. ACS Appl. Mater. Interfaces **13**(49), 59364–59372 (2021). https://doi.org/10.1021/acsami.1c20147
- 65. J. Gao, C. Meng, D. Xie, C. Liu, H. Bao et al., Temperature dependent thermal transport in graphene paper above room temperature. Appl. Therm. Eng. **150**, 1252–1259 (2019). https://doi.org/10.1016/j.applthermaleng.2019.01.098
- W. Parker, R. Jenkins, C. Butler, G. Abbott, Flash method of determining thermal diffusivity, heat capacity, and thermal conductivity. J. Appl. Phys. 32(9), 1679–1684 (1961). https:// doi.org/10.1063/1.1728417
- 67. Y.H. Zhao, Z.K. Wu, S.L. Bai, Thermal resistance measurement of 3D graphene foam/polymer composite by laser flash analysis. Int. J. Heat Mass Transfer. **101**, 470–475 (2016). https://doi.org/10.1016/j.ijheatmasstransfer.2016.05.068
- H. Wang, W. Chu, G. Chen, A brief review on measuring methods of thermal conductivity of organic and hybrid thermoelectric materials. Adv. Electron. Mater. 5(11), 1900167 (2019). https://doi.org/10.1002/aelm.201900167
- G. Boussatour, P.Y. Cresson, B. Genestie, N. Joly, J.F. Brun et al., Measurement of the thermal conductivity of flexible biosourced polymers using the 3-omega method. Polym. Test. 70, 503–510 (2018). https://doi.org/10.1016/j.polymertesting. 2018.07.026
- 70. A. Jain, K.E. Goodson, Measurement of the thermal conductivity and heat capacity of freestanding shape memory thin films using the 3ω method. J. Heat Transfer 130(10), 102402 (2008). https://doi.org/10.1115/1.2945904
- 71. Y. Ju, K. Kurabayashi, K. Goodson, Thermal characterization of anisotropic thin dielectric films using harmonic Joule heating. Thin Solid Films **339**(1–2), 160–164 (1999). https://doi.org/10.1016/S0040-6090(98)01328-5

- A. Greppmair, B. Stoib, N. Saxena, C. Gerstberger, P. Müller-Buschbaum et al., Measurement of the in-plane thermal conductivity by steady-state infrared thermography. Rev. Sci. Instrum. 88(4), 044903 (2017). https://doi.org/10.1063/1.4979564
- A. Palacios, L. Cong, M.E. Navarro, Y. Ding, C. Barreneche, Thermal conductivity measurement techniques for characterizing thermal energy storage materials—a review. Renew. Sust. Energ. Rev. 108, 32–52 (2019). https://doi.org/10. 1016/j.rser.2019.03.020
- L. Xu, Measurement of in-plane thermal conductivity of self-suspended thin films. IOP Conf. Ser. Mater. Sci. Eng. 711(1), 012072 (2020). https://doi.org/10.1088/1757-899x/ 711/1/012072
- Z. Luo, J. Maassen, Y. Deng, Y. Du, R.P. Garrelts et al., Anisotropic in-plane thermal conductivity observed in few-layer black phosphorus. Nat. Commun. 6, 8572 (2015). https://doi.org/10.1038/ncomms9572
- S. Shen, A. Henry, J. Tong, R. Zheng, G. Chen, Polyethylene nanofibres with very high thermal conductivities. Nat. Nanotechnol. 5(4), 251–255 (2010). https://doi.org/10.1038/nnano. 2010.27
- F. Tan, S. Han, D. Peng, H. Wang, J. Yang et al., Nanoporous and highly thermal conductive thin film of single-crystal covalent organic frameworks ribbons. J. Am. Chem. Soc. 143(10), 3927–3933 (2021). https://doi.org/10.1021/jacs.0c13458
- 78. Z. Li, L. An, S. Khuje, J. Tan, Y. Hu et al., Solution-shearing of dielectric polymer with high thermal conductivity and electric insulation. Sci. Adv. 7(40), eabi7410 (2021). https://doi.org/10.1126/sciadv.abi7410
- K.J. Solis, J.E. Martin, Field-structured magnetic platelets as a route to improved thermal interface materials. J. Appl. Phys. 111(7), 073507 (2012). https://doi.org/10.1063/1.3699013
- A. Roy, T.L. Bougher, R. Geng, Y. Ke, J. Locklin et al., Thermal conductance of poly(3-methylthiophene) brushes. ACS Appl. Mater. Interfaces 8(38), 25578–25585 (2016). https://doi.org/10.1021/acsami.6b04429
- A. Shanker, C. Li, G.H. Kim, D. Gidley, K.P. Pipe et al., High thermal conductivity in electrostatically engineered amorphous polymers. Sci. Adv. 3(7), 1700342 (2017). https://doi. org/10.1126/sciadv.1700342
- 82. K. Ruan, Y. Guo, J. Gu, Liquid crystalline polyimide films with high intrinsic thermal conductivities and robust toughness. Macromolecules **54**(10), 4934–4944 (2021). https://doi.org/10.1021/acs.macromol.1c00686
- 83. Y. Xu, X. Wang, J. Zhou, B. Song, Z. Jiang et al., Molecular engineered conjugated polymer with high thermal conductivity. Sci. Adv. 4(3), eaar3031 (2018). https://doi.org/10.1126/sciadv.aar3031
- Z. Li, F. Guo, K. Pang, J. Lin, Q. Gao et al., Precise thermoplastic processing of graphene oxide layered solid by polymer intercalation. Nano-Micro Lett. 14, 12 (2021). https://doi.org/ 10.1007/s40820-021-00755-8
- M. Mu, C. Wan, T. McNally, Thermal conductivity of 2D nano-structured graphitic materials and their composites with

Nano-Micro Lett. (2022) 14:127 Page 29 of 34 127

- epoxy resins. 2D Mater. **4**(4), 042001 (2017). https://doi.org/10.1088/2053-1583/aa7cd1
- 86. J.D. Renteria, S. Ramirez, H. Malekpour, B. Alonso, A. Centeno et al., Strongly anisotropic thermal conductivity of free-standing reduced graphene oxide films annealed at high temperature. Adv. Funct. Mater. 25(29), 4664–4672 (2015). https://doi.org/10.1002/adfm.201501429
- 87. Y. Fu, J. Hansson, Y. Liu, S. Chen, A. Zehri et al., Graphene related materials for thermal management. 2D Mater. **7**(1), 012001 (2019). https://doi.org/10.1088/2053-1583/ab48d9
- Y. Guo, C. Dun, J. Xu, J. Mu, P. Li et al., Ultrathin, washable, and large-area graphene papers for personal thermal management. Small 13(44), 1702645 (2017). https://doi.org/10.1002/ smll.201702645
- 89. H. Hou, W. Dai, Q. Yan, L. Lv, F.E. Alam et al., Graphene size-dependent modulation of graphene frameworks contributing to the superior thermal conductivity of epoxy composites. J. Mater. Chem. A 6(25), 12091–12097 (2018). https://doi.org/10.1039/c8ta03937b
- J. Li, X.Y. Chen, R.B. Lei, J.F. Lai, T.M. Ma et al., Highly thermally conductive graphene film produced using glucose under low-temperature thermal annealing. J. Mater. Sci. 54(10), 7553–7562 (2019). https://doi.org/10.1007/s10853-019-03406-x
- 91. N.J. Song, C.M. Chen, C. Lu, Z. Liu, Q.Q. Kong et al., Thermally reduced graphene oxide films as flexible lateral heat spreaders. J. Mater. Chem. A **2**(39), 16563–16568 (2014). https://doi.org/10.1039/c4ta02693d
- G. Xin, H. Sun, T. Hu, H.R. Fard, X. Sun et al., Large-area freestanding graphene paper for superior thermal management. Adv. Mater. 26(26), 4521–4526 (2014). https://doi.org/ 10.1002/adma.201400951
- C. Teng, D. Xie, J. Wang, Z. Yang, G. Ren et al., Ultrahigh conductive graphene paper based on ball-milling exfoliated graphene. Adv. Funct. Mater. 27(20), 1700240 (2017). https:// doi.org/10.1002/adfm.201700240
- 94. P. Kumar, F. Shahzad, S. Yu, S.M. Hong, Y.H. Kim et al., Large-area reduced graphene oxide thin film with excellent thermal conductivity and electromagnetic interference shielding effectiveness. Carbon 94, 494–500 (2015). https://doi.org/10.1016/j.carbon.2015.07.032
- 95. Y. Wang, H. Wang, F. Liu, X. Wu, J. Xu et al., Flexible printed circuit board based on graphene/polyimide composites with excellent thermal conductivity and sandwich structure. Compos. Part A Appl. Sci. Manuf. 138, 106075 (2020). https://doi.org/10.1016/j.compositesa.2020.106075
- X. Zhang, Y. Guo, Y. Liu, Z. Li, W. Fang et al., Ultrathick and highly thermally conductive graphene films by self-fusion. Carbon 167, 249–255 (2020). https://doi.org/10.1016/j.carbon.2020.05.051
- 97. Y. Zeng, T. Li, Y. Yao, T. Li, L. Hu et al., Thermally conductive reduced graphene oxide thin films for extreme temperature sensors. Adv. Funct. Mater. **29**(27), 1901388 (2019). https://doi.org/10.1002/adfm.201901388
- 98. C. Cai, T. Wang, Y. Zhang, N. He, Facile fabrication of ultra-large graphene film with high photothermal effect and

- thermal conductivity. Appl. Surf. Sci. **563**, 150354 (2021). https://doi.org/10.1016/j.apsusc.2021.150354
- 99. H. Zhan, Y.W. Chen, Q.Q. Shi, Y. Zhang, R.W. Mo et al., Highly aligned and densified carbon nanotube films with superior thermal conductivity and mechanical strength. Carbon 186, 205–214 (2022). https://doi.org/10.1016/j.carbon. 2021.09.069
- 100. B. Wang, B.V. Cunning, N.Y. Kim, F. Kargar, S.Y. Park et al., Ultrastiff, strong, and highly thermally conductive crystalline graphitic films with mixed stacking order. Adv. Mater. 31(29), 1903039 (2019). https://doi.org/10.1002/adma.20190 3039
- 101. S. Li, Z. Zheng, S. Liu, Z. Chi, X. Chen et al., Ultrahigh thermal and electric conductive graphite films prepared by g-C₃N₄ catalyzed graphitization of polyimide films. Chem. Eng. J. 430, 132530 (2022). https://doi.org/10.1016/j.cej. 2021.132530
- 102. M. Weng, L. Jian, X. Feng, X. Luo, J. Hu et al., High oriented graphite film with high thermal conductivity prepared by pure polyimide film formed with catalyst pyridine. Ceram. Int. 47(17), 24519–24526 (2021). https://doi.org/10.1016/j.ceram int.2021.05.170
- 103. Q.Q. Kong, Z. Liu, J.G. Gao, C.M. Chen, Q. Zhang et al., Hierarchical graphene-carbon fiber composite paper as a flexible lateral heat spreader. Adv. Funct. Mater. 24(27), 4222–4228 (2014). https://doi.org/10.1002/adfm.20130 4144
- 104. J. Zhang, G. Shi, C. Jiang, S. Ju, D. Jiang, 3D bridged carbon nanoring/graphene hybrid paper as a high-performance lateral heat spreader. Small 11(46), 6197–6204 (2015). https:// doi.org/10.1002/smll.201501878
- 105. M.C. Vu, N.A.T. Thieu, J.H. Lim, W.K. Choi, J.C. Won et al., Ultrathin thermally conductive yet electrically insulating exfoliated graphene fluoride film for high performance heat dissipation. Carbon 157, 741–749 (2020). https://doi.org/10. 1016/j.carbon.2019.10.079
- 106. M.C. Vu, I.H. Kim, W.K. Choi, C.S. Lim, M.A. Islam et al., Highly flexible graphene derivative hybrid film: an outstanding nonflammable thermally conductive yet electrically insulating material for efficient thermal management. ACS Appl. Mater. Interfaces 12(23), 26413–26423 (2020). https://doi. org/10.1021/acsami.0c02427
- E. Mercado, J. Anaya, M. Kuball, Impact of polymer residue level on the in-plane thermal conductivity of suspended large-area graphene sheets. ACS Appl. Mater. Interfaces 13(15), 17910–17919 (2021). https://doi.org/10.1021/acsami.1c003 65
- 108. L. Ma, Y. Wang, Y. Wang, C. Wang, X. Gao, Graphene induced carbonization of polyimide films to prepared flexible carbon films with improving-thermal conductivity. Ceram. Int. 46(3), 3332–3338 (2020). https://doi.org/10.1016/j.ceram int.2019.10.042
- Z. Zhang, J. Qu, Y. Feng, W. Feng, Assembly of graphenealigned polymer composites for thermal conductive applications. Compos. Commun. 9, 33–41 (2018). https://doi.org/10. 1016/j.coco.2018.04.009





110. L. Wang, H. Qiu, C. Liang, P. Song, Y. Han et al., Electromagnetic interference shielding MWCNT-Fe₃O₄@Ag/epoxy nanocomposites with satisfactory thermal conductivity and high thermal stability. Carbon 141, 506–514 (2019). https://doi.org/10.1016/j.carbon.2018.10.003

- 111. X. Meng, J. Zhang, J. Ma, Y. Li, Z. Chen et al., Using cellulose nanocrystals for graphene/hexagonal boron nitride nanosheet films towards efficient thermal management with tunable electrical conductivity. Compos. Part A Appl. Sci. Manuf. 138, 106089 (2020). https://doi.org/10.1016/j.compositesa.2020.106089
- 112. X. Wang, P. Wu, Fluorinated carbon nanotube/nanofibrillated cellulose composite film with enhanced toughness, superior thermal conductivity, and electrical insulation. ACS Appl. Mater. Interfaces 10(40), 34311–34321 (2018). https://doi.org/10.1021/acsami.8b12565
- 113. Z. Shen, J. Feng, Highly thermally conductive composite films based on nanofibrillated cellulose in situ coated with a small amount of silver nanoparticles. ACS Appl. Mater. Interfaces 10(28), 24193–24200 (2018). https://doi.org/10. 1021/acsami.8b07249
- 114. K. Ruan, H. Yan, S. Zhang, X. Shi, Y. Guo et al., In-situ fabrication of hetero-structured fillers to significantly enhance thermal conductivities of silicone rubber composite films. Compos. Sci. Technol. 210, 108799 (2021). https://doi.org/10.1016/j.compscitech.2021.108799
- 115. Q. Chen, Z. Ma, Z. Wang, L. Liu, M. Zhu et al., Scalable, robust, low-cost, and highly thermally conductive anisotropic nanocomposite films for safe and efficient thermal management. Adv. Funct. Mater. 32(8), 2110782 (2021). https://doi.org/10.1002/adfm.202110782
- 116. J. Song, C. Chen, Y. Zhang, High thermal conductivity and stretchability of layer-by-layer assembled silicone rubber/graphene nanosheets multilayered films. Compos. Part A Appl. Sci. Manuf. 105, 1–8 (2018). https://doi.org/10.1016/j.compo sitesa.2017.11.001
- 117. X. Wang, P. Wu, Highly thermally conductive fluorinated graphene films with superior electrical insulation and mechanical flexibility. ACS Appl. Mater. Interfaces 11(24), 21946–21954 (2019). https://doi.org/10.1021/acsami.9b07377
- 118. S. Cui, N. Song, L. Shi, P. Ding, Enhanced thermal conductivity of bioinspired nanofibrillated cellulose hybrid films based on graphene sheets and nanodiamonds. ACS Sustain. Chem. Eng. 8(16), 6363–6370 (2020). https://doi.org/10.1021/acssuschemeng.0c00420
- 119. N. Song, D. Jiao, S. Cui, X. Hou, P. Ding et al., Highly anisotropic thermal conductivity of layer-by-layer assembled nanofibrillated cellulose/graphene nanosheets hybrid films for thermal management. ACS Appl. Mater. Interfaces 9(3), 2924–2932 (2017). https://doi.org/10.1021/acsami.6b11979
- 120. S. Yang, B. Xue, Y. Li, X. Li, L. Xie et al., Controllable Ag-rGO heterostructure for highly thermal conductivity in layer-by-layer nanocellulose hybrid films. Chem. Eng. J. 383, 123072 (2020). https://doi.org/10.1016/j.cej.2019.123072
- 121. T. Ha, D.G. Kim, J.W. Ka, Y.S. Kim, W.G. Koh et al., Simultaneous effects of silver-decorated graphite nanoplatelets and

- anisotropic alignments on improving thermal conductivity of stretchable poly(vinyl alcohol) composite films. Compos. Part A Appl. Sci. Manuf. **138**, 106045 (2020). https://doi.org/10.1016/j.compositesa.2020.106045
- 122. F. Luo, M. Zhang, S. Chen, J. Xu, C. Ma et al., Sandwich-structured PVA/rGO films from self-construction with high thermal conductivity and electrical insulation. Compos. Sci. Technol. 207, 108707 (2021). https://doi.org/10.1016/j.compscitech.2021.108707
- 123. M. Ma, L. Xu, L. Qiao, S. Chen, Y. Shi et al., Nanofibrillated cellulose/MgO@rGO composite films with highly anisotropic thermal conductivity and electrical insulation. Chem. Eng. J. 392, 123714 (2020). https://doi.org/10.1016/j.cej.2019. 123714
- 124. G. Li, X. Tian, X. Xu, C. Zhou, J. Wu et al., Fabrication of robust and highly thermally conductive nanofibrillated cellulose/graphite nanoplatelets composite papers. Compos. Sci. Technol. 138, 179–185 (2017). https://doi.org/10.1016/j. compscitech.2016.12.001
- 125. X. Wu, H. Li, K. Cheng, H. Qiu, J. Yang, Modified graphene/ polyimide composite films with strongly enhanced thermal conductivity. Nanoscale 11(17), 8219–8225 (2019). https:// doi.org/10.1039/c9nr02117e
- 126. Y. Wang, X. Zhang, X. Ding, Y. Li, P. Zhang et al., Enhanced thermal conductivity of carbon nitride-doped graphene/polyimide composite film via a "deciduous-like" strategy. Compos. Sci. Technol. 205, 108693 (2021). https://doi.org/10.1016/j.compscitech.2021.108693
- 127. X. Zhao, W. Li, Y. Wang, H. Li, J. Wang, Bioinspired modified graphite film with superb mechanical and thermoconductive properties. Carbon **181**, 40–47 (2021). https://doi.org/10.1016/j.carbon.2021.05.019
- 128. C.P. Feng, L.B. Chen, G.L. Tian, S.S. Wan, L. Bai et al., Multifunctional thermal management materials with excellent heat dissipation and generation capability for future electronics. ACS Appl. Mater. Interfaces 11(20), 18739–18745 (2019). https://doi.org/10.1021/acsami.9b03885
- 129. C. Yuan, J. Li, L. Lindsay, D. Cherns, J.W. Pomeroy et al., Modulating the thermal conductivity in hexagonal boron nitride via controlled boron isotope concentration. Commun. Phys. 2, 43 (2019). https://doi.org/10.1038/s42005-019-0145-5
- 130. L.Y. Yang, C.P. Feng, L. Bai, R.Y. Bao, Z.Y. Liu et al., Flexible shape-stabilized phase change materials with passive radiative cooling capability for thermal management. Chem. Eng. J. 425, 131466 (2021). https://doi.org/10.1016/j.cej.2021.131466
- 131. V. Guerra, C. Wan, T. McNally, Thermal conductivity of 2D nano-structured boron nitride (BN) and its composites with polymers. Prog. Mater. Sci. **100**, 170–186 (2019). https://doi.org/10.1016/j.pmatsci.2018.10.002
- 132. H. Song, J. Liu, B. Liu, J. Wu, H.M. Cheng et al., Two-dimensional materials for thermal management applications. Joule **2**(3), 442–463 (2018). https://doi.org/10.1016/j.joule.2018.01.006

Nano-Micro Lett. (2022) 14:127 Page 31 of 34 127

133. D. Golberg, Y. Bando, Y. Huang, T. Terao, M. Mitome et al., Boron nitride nanotubes and nanosheets. ACS Nano 4(6), 2979–2993 (2010). https://doi.org/10.1021/nn100 6495

- 134. S. Roy, X. Zhang, A.B. Puthirath, A. Meiyazhagan, S. Bhattacharyya et al., Structure, properties and applications of two-dimensional hexagonal boron nitride. Adv. Mater. 33(44), 2101589 (2021). https://doi.org/10.1002/adma.202101589
- 135. M. Zhu, J. Li, J. Chen, H. Song, H. Zhang, Improving thermal conductivity of epoxy resin by filling boron nitride nanomaterials: a molecular dynamics investigation. Comp. Mater. Sci. 164, 108–115 (2019). https://doi.org/10.1016/j.comma tsci.2019.04.012
- 136. X. Ou, S. Chen, X. Lu, Q. Lu, Enhancement of thermal conductivity and dimensional stability of polyimide/boron nitride films through mechanochemistry. Compos. Commun. 23, 100549 (2021). https://doi.org/10.1016/j.coco.2020.100549
- 137. Q. Yan, W. Dai, J. Gao, X. Tan, L. Lv et al., Ultrahigh-aspectratio boron nitride nanosheets leading to superhigh in-plane thermal conductivity of foldable heat spreader. ACS Nano 15(4), 6489–6498 (2021). https://doi.org/10.1021/acsnano. 0c09229
- M.M. Rahman, A.B. Puthirath, A. Adumbumkulath, T. Tsafack, H. Robatjazi et al., Fiber reinforced layered dielectric nanocomposite. Adv. Funct. Mater. 29(28), 1900056 (2019). https://doi.org/10.1002/adfm.201900056
- 139. J. Chen, X. Huang, B. Sun, P. Jiang, Highly thermally conductive yet electrically insulating polymer/boron nitride nanosheets nanocomposite films for improved thermal management capability. ACS Nano 13(1), 337–345 (2019). https://doi.org/10.1021/acsnano.8b06290
- 140. W.T. Cao, F.F. Chen, Y.J. Zhu, Y.G. Zhang, Y.Y. Jiang et al., Binary strengthening and toughening of MXene/cellulose nanofiber composite paper with nacre-inspired structure and superior electromagnetic interference shielding properties. ACS Nano 12(5), 4583–4593 (2018). https://doi.org/10.1021/ acsnano.8b00997
- 141. H. Shen, J. Guo, H. Wang, N. Zhao, J. Xu, Bioinspired modification of h-BN for high thermal conductive composite films with aligned structure. ACS Appl. Mater. Interfaces 7(10), 5701–5708 (2015). https://doi.org/10.1021/am507416y
- 142. L. Cao, J. Wang, J. Dong, X. Zhao, H.B. Li et al., Preparation of highly thermally conductive and electrically insulating PI/BNNSs nanocomposites by hot-pressing self-assembled PI/BNNSs microspheres. Compos. B Eng. 188, 107882 (2020). https://doi.org/10.1016/j.compositesb.2020.107882
- 143. X. He, Y. Wang, Highly thermally conductive polyimide composite films with excellent thermal and electrical insulating properties. Ind. Eng. Chem. Res. 59(5), 1925–1933 (2020). https://doi.org/10.1021/acs.iecr.9b05939
- 144. N. Song, Q. Wang, D. Jiao, H. Pan, L. Shi et al., Highly thermally conductive SiO₂-coated NFC/BNNS hybrid films with water resistance. Compos. Part A Appl. Sci. Manuf. 143, 106261 (2021). https://doi.org/10.1016/j.compositesa.2020. 106261

- 145. Q. Song, W. Zhu, Y. Deng, M. Zhu, Q. Zhang, Synergetic optimization of thermal conductivity and breakdown strength of boron nitride/poly (vinylidene fluoride) composite film with sandwich intercalated structure for heat management in flexible electronics. Compos. Part A Appl. Sci. Manuf. 135, 105933 (2020). https://doi.org/10.1016/j.compositesa.2020. 105933
- 146. Y. Wang, S. Xia, G. Xiao, J. Di, J. Wang, High-loading boron nitride-based bio-inspired paper with plastic-like ductility and metal-like thermal conductivity. ACS Appl. Mater. Interfaces 12(11), 13156–13164 (2020). https://doi.org/10.1021/acsami.9b21753
- 147. Y. Wang, X. Zhang, X. Ding, P. Zhang, M. Shu et al., Imidization-induced carbon nitride nanosheets orientation towards highly thermally conductive polyimide film with superior flexibility and electrical insulation. Compos. B Eng. 199, 108267 (2020). https://doi.org/10.1016/j.compositesb.2020. 108267
- 148. K. Zhao, G. Liu, W. Cao, Z. Su, J. Zhao et al., A combination of nanodiamond and boron nitride for the preparation of polyvinyl alcohol composite film with high thermal conductivity. Polymer 206, 122885 (2020). https://doi.org/10.1016/j.polym er.2020.122885
- 149. Z.G. Wang, W. Liu, Y.H. Liu, Y. Ren, Y.P. Li et al., Highly thermal conductive, anisotropically heat-transferred, mechanically flexible composite film by assembly of boron nitride nanosheets for thermal management. Compos. B Eng. 180, 107569 (2020). https://doi.org/10.1016/j.compositesb.2019. 107569
- 150. J. Wang, Y. Wu, Y. Xue, D. Liu, X. Wang et al., Super compatible functional BN nanosheets/polymer films with excellent mechanical property and ultra-high thermal conductivity for thermal management. J. Mater. Chem. C 6(6), 81363–81369 (2018). https://doi.org/10.1039/C7TC04860B
- 151. L. Zhao, C. Wei, Z. Li, W. Wei, L. Jia et al., High-temperature dielectric paper with high thermal conductivity and mechanical strength by engineering the aramid nanofibers and boron nitride nanotubes. Mater. Des. 210, 110124 (2021). https://doi.org/10.1016/j.matdes.2021.110124
- 152. X. Jin, J. Wang, L. Dai, X. Liu, L. Li et al., Flame-retardant poly(vinyl alcohol)/MXene multilayered films with outstanding electromagnetic interference shielding and thermal conductive performances. Chem. Eng. J. 380, 122475 (2020). https://doi.org/10.1016/j.cej.2019.122475
- 153. E. Jiao, K. Wu, Y. Liu, M. Lu, H. Zhang et al., Robust bioinspired MXene-based flexible films with excellent thermal conductivity and photothermal properties. Compos. Part A Appl. Sci. Manuf. 143, 106290 (2021). https://doi.org/10.1016/j.compositesa.2021.106290
- 154. Y. Shang, Y. Ji, J. Dong, G. Yang, X. Zhang et al., Sandwiched cellulose nanofiber /boron nitride nanosheet / Ti₃C₂T_x MXene composite film with high electromagnetic shielding and thermal conductivity yet insulation performance. Compos. Sci. Technol. 214, 108974 (2021). https://doi.org/10.1016/j.compscitech.2021.108974





155. M.A. Vadivelu, C.R. Kumar, G.M. Joshi, Polymer composites for thermal management: a review. Compos. Interfaces 23(9), 847–872 (2016). https://doi.org/10.1080/09276440. 2016.1176853

127

- 156. H. Wang, Y. Wu, X. Yuan, G. Zeng, J. Zhou et al., Clay-inspired MXene-based electrochemical devices and photo-electrocatalyst: state-of-the-art progresses and challenges. Adv. Mater. 30(12), 1704561 (2018). https://doi.org/10.1002/adma.201704561
- 157. X. Zhan, C. Si, J. Zhou, Z. Sun, MXene and MXene-based composites: synthesis, properties and environment-related applications. Nanoscale Horiz. 5(2), 235–258 (2020). https://doi.org/10.1039/c9nh00571d
- 158. X. Zheng, W. Nie, Q. Hu, X. Wang, Z. Wang et al., Multi-functional RGO/Ti₃C₂T_x MXene fabrics for electrochemical energy storage, electromagnetic interference shielding, electrothermal and human motion detection. Mater. Des. 200, 109442 (2021). https://doi.org/10.1016/j.matdes.2020. 109442
- 159. J. Nan, X. Guo, J. Xiao, X. Li, W. Chen et al., Nanoengineering of 2D MXene-based materials for energy storage applications. Small 17(9), 1902085 (2021). https://doi.org/10.1002/smll.201902085
- 160. A. Wang, S. Li, X. Zhang, H. Bao, Roles of electrons on the thermal transport of 2D metallic MXenes. Phys. Rev. Mater. 6, 014009 (2022). https://doi.org/10.1103/PhysRevMaterials.6.014009
- 161. Y. Liu, K. Wu, M. Lu, E. Jiao, H. Zhang et al., Highly thermal conductivity and flame retardant flexible graphene/ MXene paper based on an optimized interface and nacre laminated structure. Compos. Part A Appl. Sci. Manuf. 141, 106227 (2021). https://doi.org/10.1016/j.compositesa. 2020.106227
- 162. F. Jamil, H.M. Ali, M.M. Janjua, MXene based advanced materials for thermal energy storage: a recent review. J. Energy Storage. 35, 102322 (2021). https://doi.org/10.1016/j. est.2021.102322
- 163. X. Chen, Y. Zhao, L. Li, Y. Wang, J. Wang et al., MXene/polymer nanocomposites: preparation, properties, and applications. Polym. Rev. 61(1), 80–115 (2020). https://doi.org/10.1080/15583724.2020.1729179
- 164. J. Gu, K. Ruan, Breaking through bottlenecks for thermally conductive polymer composites: a perspective for intrinsic thermal conductivity, interfacial thermal resistance and theoretics. Nano-Micro Lett. 13, 110 (2021). https://doi.org/10. 1007/s40820-021-00640-4
- 165. S. Wu, T. Yan, Z. Kuai, W. Pan, Thermal conductivity enhancement on phase change materials for thermal energy storage: a review. Energy Stor. Mater. 25, 251–295 (2020). https://doi.org/10.1016/j.ensm.2019.10.010
- 166. J. Sun, Y. Yao, X. Zeng, G. Pan, J. Hu et al., Preparation of boron nitride nanosheet/nanofibrillated cellulose nanocomposites with ultrahigh thermal conductivity via engineering interfacial thermal resistance. Adv. Mater. Interfaces 4(17), 1700563 (2017). https://doi.org/10.1002/admi.201700563

- 167. H. Yang, Y. Tang, P. Yang, Factors influencing thermal transport across graphene/metal interfaces with van der Waals interactions. Nanoscale **11**(30), 14155–14163 (2019). https://doi.org/10.1039/C9NR03538A
- 168. K. Wu, P. Liao, R. Du, Q. Zhang, F. Chen et al., Preparation of a thermally conductive biodegradable cellulose nanofiber/hydroxylated boron nitride nanosheet film: the critical role of edge-hydroxylation. J. Mater. Chem. A **6**(25), 11863–11873 (2018). https://doi.org/10.1039/c8ta0 3642j
- 169. K. Ruan, Y. Guo, C. Lu, X. Shi, T. Ma et al., Significant reduction of interfacial thermal resistance and phonon scattering in graphene/polyimide thermally conductive composite films for thermal management. Research **2021**, 8438614 (2021). https://doi.org/10.34133/2021/8438614
- 170. D. An, S. Cheng, S. Xi, Z. Zhang, X. Duan et al., Flexible thermal interfacial materials with covalent bond connections for improving high thermal conductivity. Chem. Eng. J. **383**, 123151 (2020). https://doi.org/10.1016/j.cej.2019.123151
- 171. Z.G. Wang, M.Z. Chen, Y.H. Liu, H.J. Duan, L. Xu et al., Nacre-like composite films with high thermal conductivity, flexibility, and solvent stability for thermal management applications. J. Mater. Chem. C 7(29), 9018–9024 (2019). https://doi.org/10.1039/c9tc02845e
- 172. Y. Yao, X. Zeng, R. Sun, J.B. Xu, C.P. Wong, Effect of silver nanoparticles decoration on the thermal conductivity of boron nitride nanosheets/silicon carbide nanowires bioinspired composite paper. 17th International Conference on Electronic Packaging Technology (ICEPT), 277–282 (2016). https://doi.org/10.1109/ICEPT.2016.7583136
- 173. S. Quiles-Díaz, Y. Martínez-Rubí, J. Guan, K.S. Kim, M. Couillard et al., Enhanced thermal conductivity in polymer nanocomposites via covalent functionalization of boron nitride nanotubes with short polyethylene chains for heat-transfer applications. ACS Appl. Nano Mater. 2(1), 440–451 (2018). https://doi.org/10.1021/acsanm.8b01992
- 174. W. Han, Y. Bai, S. Liu, C. Ge, L. Wang et al., Enhanced thermal conductivity of commercial polystyrene filled with coreshell structured BN@PS. Compos. Part A Appl. Sci. Manuf. 102, 218–227 (2017). https://doi.org/10.1016/j.compositesa. 2017.08.012
- 175. C. Fu, Q. Li, J. Lu, S. Mateti, Q. Cai et al., Improving thermal conductivity of polymer composites by reducing interfacial thermal resistance between boron nitride nanotubes. Compos. Sci. Technol. 165, 322–330 (2018). https://doi.org/10.1016/j.compscitech.2018.07.010
- 176. C.P. Feng, L.B. Chen, G.L. Tian, L. Bai, R.Y. Bao et al., Robust polymer-based paper-like thermal interface materials with a through-plane thermal conductivity over 9 Wm⁻¹K⁻¹. Chem. Eng. J. **392**, 123784 (2019). https://doi.org/10.1016/j.cej.2019.123784
- 177. R. Sun, H. Yao, H.B. Zhang, Y. Li, Y.W. Mai et al., Decoration of defect-free graphene nanoplatelets with alumina for thermally conductive and electrically insulating epoxy composites. Compos. Sci. Technol. 137, 16–23 (2016). https://doi.org/10.1016/j.compscitech.2016.10.017

Nano-Micro Lett. (2022) 14:127 Page 33 of 34 127

178. Y. Xue, X. Jin, Y. Fan, R. Tian, X. Xu et al., Large-scale synthesis of hexagonal boron nitride nanosheets and their improvement in thermal properties of epoxy composites. Polym. Compos. **35**(9), 1707–1715 (2014). https://doi.org/10.1002/pc.22824

- 179. S. Depaifve, C.E. Federico, D. Ruch, S. Hermans, A. Laachachi, Nitrene functionalization as a new approach for reducing the interfacial thermal resistance in graphene nanoplatelets/epoxy nanocomposites. Carbon **167**, 646–657 (2020). https://doi.org/10.1016/j.carbon.2020.06.035
- 180. I.H. Tseng, J.C. Chang, S.L. Huang, M.H. Tsai, Enhanced thermal conductivity and dimensional stability of flexible polyimide nanocomposite film by addition of functionalized graphene oxide. Polym. Int. 62(5), 827–835 (2013). https:// doi.org/10.1002/pi.4375
- 181. H. Yang, Z. Zhang, J. Zhang, X.C. Zeng, Machine learning and artificial neural network prediction of interfacial thermal resistance between graphene and hexagonal boron nitride. Nanoscale 10(40), 19092–19099 (2018). https://doi.org/10. 1039/c8nr05703f
- 182. S. Zhou, T. Xu, F. Jiang, N. Song, P. Ding, High-performance polyamide-imide films: effect of functionalization degree of BN nanosheets. Compos. Sci. Technol. 213, 108907 (2021). https://doi.org/10.1016/j.compscitech.2021.108907
- 183. A. Bashir, M. Maqbool, R. Lv, A. Usman, H. Guo et al., Surface modified boron nitride towards enhanced thermal and mechanical performance of thermoplastic polyurethane composite. Compos. B Eng. 218, 108871 (2021). https://doi.org/10.1016/j.compositesb.2021.108871
- 184. S. Boroushak, R. Ansari, S. Ajori, Molecular dynamics simulations of the thermal conductivity of cross-linked functionalized single-and double-walled carbon nanotubes with polyethylene chains. Diamond Relat. Mater. 86, 173–178 (2018). https://doi.org/10.1016/j.diamond.2018.04.023
- 185. N. Yang, X. Zeng, J. Lu, R. Sun, C.P. Wong, Effect of chemical functionalization on the thermal conductivity of 2D hexagonal boron nitride. Appl. Phys. Lett. 113(17), 171904 (2018), https://doi.org/10.1063/1.5050293
- 186. Z. Xie, K. Wu, D. Liu, Q. Zhang, Q. Fu, One-step alkyl-modification on boron nitride nanosheets for polypropylene nanocomposites with enhanced thermal conductivity and ultra-low dielectric loss. Compos. Sci. Technol. 208, 108756 (2021). https://doi.org/10.1016/j.compscitech.2021.108756
- 187. H. Oh, K. Kim, S. Ryu, J. Kim, Enhancement of thermal conductivity of polymethyl methacrylate-coated graphene/ epoxy composites using admicellar polymerization with different ionic surfactants. Compos. Part A Appl. Sci. Manuf. 116, 206–215 (2019). https://doi.org/10.1016/j.compositesa. 2018.10.035
- 188. J. Xia, J. Liu, D. Zheng, C. Duan, B. Feng et al., Intercalation of copper microparticles in an expanded graphite film with improved through-plane thermal conductivity. J. Mater. Sci. 55(17), 7351–7358 (2020). https://doi.org/10.1007/s10853-020-04533-6
- 189. H. Zhong, J.R. Lukes, Interfacial thermal resistance between carbon nanotubes: molecular dynamics simulations and

- analytical thermal modeling. Phys. Rev. B **74**(12), 125403 (2006). https://doi.org/10.1103/PhysRevB.74.125403
- Y. Yao, X. Zeng, R. Sun, J.B. Xu, C.P. Wong, Highly thermally conductive composite papers prepared based on the thought of bioinspired engineering. ACS Appl. Mater. Interfaces 8(24), 15645–15653 (2016). https://doi.org/10.1021/acsami.6b04636
- 191. Z. Qu, K. Wang, C. Xu, Y. Li, E. Jiao et al., Simultaneous enhancement in thermal conductivity and flame retardancy of flexible film by introducing covalent bond connection. Chem. Eng. J. **421**, 129729 (2021). https://doi.org/10.1016/j.cej. 2021.129729
- 192. Y. Guo, Z. Lyu, X. Yang, Y. Lu, K. Ruan et al., Enhanced thermal conductivities and decreased thermal resistances of functionalized boron nitride/polyimide composites. Compos. B Eng. 164, 732–739 (2019). https://doi.org/10.1016/j.compo sitesb.2019.01.099
- 193. C. Fu, C. Yan, L. Ren, X. Zeng, G. Du et al., Improving thermal conductivity through welding boron nitride nanosheets onto silver nanowires via silver nanoparticles. Compos. Sci. Technol. 177, 118–126 (2019). https://doi.org/10.1016/j.compscitech.2019.04.026
- 194. Z. Lin, Y. Liu, S. Raghavan, K.S. Moon, S.K. Sitaraman et al., Magnetic alignment of hexagonal boron nitride platelets in polymer matrix: toward high performance anisotropic polymer composites for electronic encapsulation. ACS Appl. Mater. Interfaces 5(15), 7633–7640 (2013). https://doi.org/ 10.1021/am401939z
- 195. M. Foygel, R.D. Morris, D. Anez, S. French, V.L. Sobolev, Theoretical and computational studies of carbon nanotube composites and suspensions: electrical and thermal conductivity. Phys. Rev. B 71(10), 104201 (2005). https://doi.org/ 10.1103/PhysRevB.71.104201
- 196. G. He, X. Tian, Y. Dai, X. Li, C. Lin et al., Bioinspired interfacial engineering of polymer based energetic composites towards superior thermal conductivity via reducing thermal resistance. Appl. Surf. Sci. **493**, 679–690 (2019). https://doi.org/10.1016/j.apsusc.2019.06.299
- 197. F. Luo, K. Wu, J. Shi, X. Du, X. Li et al., Green reduction of graphene oxide by polydopamine to a construct flexible film: superior flame retardancy and high thermal conductivity. J. Mater. Chem. A 5(35), 18542–18550 (2017). https://doi.org/ 10.1039/c7ta04740a
- 198. M. Owais, M.H. Javed, M.Z. Akram, W.F. Paxton, I.S. Akhatov et al., Review—recent advances in thermally conductive paper-like films. ECS J. Solid State Sci. Technol. 10(3), 033001 (2021). https://doi.org/10.1149/2162-8777/abea5b
- 199. W. Lan, Y. Chen, Z. Yang, W. Han, J. Zhou et al., Ultraflexible transparent film heater made of Ag nanowire/PVA composite for rapid-response thermotherapy pads. ACS Appl. Mater. Interfaces 9(7), 6644–6651 (2017). https://doi.org/10. 1021/acsami.6b16853
- 200. Y.B. Tao, Y.L. He, A review of phase change material and performance enhancement method for latent heat storage system. Renew. Sust. Energ. Rev. 93, 245–259 (2018). https:// doi.org/10.1016/j.rser.2018.05.028





 Y. Xiong, M. Smalc, J. Norley, J. Chang, H. Mayer et al., Thermal tests and analysis of thin graphite heat spreader for hot spot reduction in handheld devices. 2008 11th Intersociety Conference on Thermal and Thermomechanical Phenomena in Electronic Systems, 583–590 (2008). https://doi.org/ 10.1109/ITHERM.2008.4544321

- X. Zhang, X. Chao, L. Lou, J. Fan, Q. Chen et al., Personal thermal management by thermally conductive composites: a review. Compos. Commun. 23, 100595 (2021). https://doi. org/10.1016/j.coco.2020.100595
- Y. Peng, Y. Cui, Advanced textiles for personal thermal management and energy. Joule 4(4), 724

 –742 (2020). https://doi.org/10.1016/j.joule.2020.02.011
- T. Gao, Z. Yang, C. Chen, Y. Li, K. Fu et al., Three-dimensional printed thermal regulation textiles. ACS Nano 11(11), 11513–11520 (2017). https://doi.org/10.1021/acsnano.7b062
- 205. J. Gong, Z. Liu, J. Yu, D. Dai, W. Dai et al., Graphene woven fabric-reinforced polyimide films with enhanced and anisotropic thermal conductivity. Compos. Part A Appl. Sci. Manuf. 87, 290–296 (2016). https://doi.org/10.1016/j.compo sitesa.2016.05.010
- 206. G. Manasoglu, R. Celen, M. Kanik, Y. Ulcay, Electrical resistivity and thermal conductivity properties of graphene-coated woven fabrics. J. Appl. Polym. Sci. 136(40), 48024 (2019). https://doi.org/10.1002/app.48024
- A. Abbas, Y. Zhao, X. Wang, T. Lin, Cooling effect of MWCNT-containing composite coatings on cotton fabrics.
 J. Text. Inst. 104(8), 798–807 (2013). https://doi.org/10.1080/ 00405000.2012.757007
- P.C. Hsu, X. Liu, C. Liu, X. Xie, H.R. Lee et al., Personal thermal management by metallic nanowire-coated textile.
 Nano Lett. 15(1), 365–371 (2015). https://doi.org/10.1021/nl5036572
- J. Wang, Q. Li, D. Liu, C. Chen, Z. Chen et al., High temperature thermally conductive nanocomposite textile by "green" electrospinning. Nanoscale 10(35), 16868–16872 (2018). https://doi.org/10.1039/C8NR05167D

- 210. Q. Gao, T. Lauster, B.A.F. Kopera, M. Retsch, S. Agarwal et al., Breathable and flexible dual-sided nonwovens with adjustable infrared optical performances for smart textile. Adv. Funct. Mater. **32**(5), 2108808 (2021). https://doi.org/10.1002/adfm.202108808
- L. Wei, Z. Lu, F. Cao, L. Zhang, X. Yang et al., A comprehensive study on thermal conductivity of the lithium-ion battery.
 Int. J. Energy Res. 44(12), 9466–9478 (2020). https://doi.org/10.1002/er.5016
- 212. Y. Liu, Y. Qiao, Y. Zhang, Z. Yang, T. Gao et al., 3D printed separator for the thermal management of high-performance Li metal anodes. Energy Stor. Mater. **12**, 197–203 (2018). https://doi.org/10.1016/j.ensm.2017.12.019
- 213. M.T.F. Rodrigues, K. Kalaga, H. Gullapalli, G. Babu, A.L.M. Reddy et al., Hexagonal boron nitride-based electrolyte composite for li-ion battery operation from room temperature to 150 °C. Adv. Energy Mater. **6**(12), 1600218 (2016). https://doi.org/10.1002/aenm.201600218
- 214. M.G. Rasul, A. Kiziltas, B. Arfaei, R. Shahbazian-Yassar, 2D boron nitride nanosheets for polymer composite materials. NPJ 2D Mater. Appl. **5**(1), 1–18 (2021). https://doi.org/10.1038/s41699-021-00231-2
- W. Luo, L. Zhou, K. Fu, Z. Yang, J. Wan et al., A thermally conductive separator for stable Li metal anodes. Nano Lett. 15(9), 6149–6154 (2015). https://doi.org/10.1021/acs.nanolett.5b02432
- 216. J. Shi, D. Han, Z. Li, L. Yang, S.G. Lu et al., Electrocaloric cooling materials and devices for zero-global-warming-potential, high-efficiency refrigeration. Joule 3(5), 1200–1225 (2019). https://doi.org/10.1016/j.joule.2019.03.021
- 217. G. Zhang, B. Fan, P. Zhao, Z. Hu, Y. Liu et al., Ferroelectric polymer nanocomposites with complementary nanostructured fillers for electrocaloric cooling with high power density and great efficiency. ACS Appl. Energy Mater. 1(3), 1344–1354 (2018). https://doi.org/10.1021/acsaem.8b00052