# Nano-Micro Letters

## ARTICLE

https://doi.org/10.1007/s40820-021-00639-x



Cite as Nano-Micro Lett. (2021) 13:120

Received: 4 January 2021 Accepted: 26 February 2021 © The Author(s) 2021

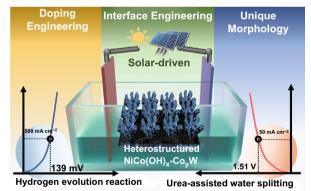
# Synergistic Interfacial and Doping Engineering of Heterostructured $NiCo(OH)_x$ - $Co_yW$ as an Efficient Alkaline Hydrogen Evolution Electrocatalyst

Ruopeng Li<sup>1</sup>, Hao Xu<sup>1</sup>, Peixia Yang<sup>1</sup>  $\bowtie$ , Dan Wang<sup>1</sup>, Yun Li<sup>1</sup>, Lihui Xiao<sup>1</sup>, Xiangyu Lu<sup>1</sup>, Bo Wang<sup>1</sup>  $\bowtie$ , Jinqiu Zhang<sup>1</sup>, Maozhong An<sup>1</sup>

### HIGHLIGHTS

- A promising solar-powered environmentally friendly process for the synthesis and application of catalysts for hydrogen evolution reaction has been proposed.
- A delicate NiCo(OH)<sub>x</sub>-Co<sub>y</sub>W catalyst with a bush-like heterostructure was realized via gas-template-assisted electrodeposition, followed by electrochemical etching process.
- The excellent catalytic effect of NiCo(OH)<sub>x</sub>-Co<sub>y</sub>W for the hydrogen evolution reaction was systematically investigated through various physical and electrochemical analyses.

**ABSTRACT** To achieve high efficiency of water electrolysis to produce hydrogen (H<sub>2</sub>), developing non-noble metal-based catalysts with considerable performance have been considered as a crucial strategy, which is correlated with both the interphase properties and multi-metal synergistic effects. Herein, as a proof of concept, a delicate NiCo(OH)<sub>x</sub>-Co<sub>y</sub>W catalyst with a bush-like heterostructure was realized via gas-template-assisted electrodeposition, followed by an electrochemical etching-growth process, which ensured a high active area and fast gas release kinetics for a superior hydrogen evolution reaction, with an overpotential of 21 and 139 mV at 10 and 500 mA cm<sup>-2</sup>, respectively. Physical and electrochemical analyses demonstrated that the synergistic effect of the NiCo(OH)<sub>x</sub>/Co<sub>y</sub>W heteroge-



neous interface resulted in favorable electron redistribution and faster electron transfer efficiency. The amorphous NiCo(OH)<sub>x</sub> strengthened the water dissociation step, and metal phase of CoW provided sufficient sites for moderate H immediate adsorption/H<sub>2</sub> desorption. In addition, NiCo(OH)<sub>x</sub>-Co<sub>y</sub>W exhibited desirable urea oxidation reaction activity for matching H<sub>2</sub> generation with a low voltage of 1.51 V at 50 mA cm<sup>-2</sup>. More importantly, the synthesis and testing of the NiCo(OH)<sub>x</sub>-Co<sub>y</sub>W catalyst in this study were all solar-powered, suggesting a promising environmentally friendly process for practical applications.

**KEYWORDS** Interfacial and doping engineering; Heterostructured electrocatalyst; Solar-driven; Hydrogen evolution; Urea-assisted water splitting

Peixia Yang, yangpeixia@hit.edu.cn; Bo Wang, wangbo19880804@163.com

<sup>&</sup>lt;sup>1</sup> MIIT Key Laboratory of Critical Materials Technology for New Energy Conversion and Storage, School of Chemistry and Chemical Engineering, Harbin Institute of Technology, Harbin 150001, People's Republic of China

#### **1** Introduction

Hydrogen energy is considered the preferred alternative to fossil fuels for satisfying the huge global energy demands as it is environmentally friendly, renewable and has ultra-high energy density. Currently, alkaline water splitting (AWS) electrolyzers are still the most reliable among the many large-scale hydrogen (H<sub>2</sub>) production strategies [1–3]. As the core half-reaction, the electrocatalytic performance of the hydrogen evolution reaction (HER) should be given priority with an ideal low potential and high working current density, which can be achieved by virtue of the excellent activity of electrocatalysts to overcome the limitation of sluggish kinetics [4–8].

Further, 2D transition metal-based (Ni, Co, Fe, Mo, W, and Mn, among others) catalysts (TMCs) exhibiting remarkable activity have emerged as mainstream strategies to support effective HER [5, 9–12]. Among them, Niand Co-based hydroxides have been reported as exhibiting promising HER activity through motivated H<sub>2</sub>O absorption and strengthened OH<sup>-</sup> desorption, thereby enhancing the alkaline water dissociation kinetics (Volmer step) of HER [13–15]. Although the synergistic effect between polymetallic atoms can be targeted to change the electronic structure and activate H<sub>2</sub>O absorption sites, the poor charge transport, insufficient H\* sites, and excessive adsorption energy limit individual performance. Bearing the correlation between catalytic behavior and interface properties, interface engineering is a priority strategy, and the construction of an M(OH)<sub>x</sub>-M (M: metal) heterostructure is a representative strategy for enhancing HER activity, even for bifunctionality [16–20]. Many kinds of metals (Pt, Pd, Ni, Co, and NiCo, among others) can be effectively coordinated with hydroxides to break through the catalytic performance [21-25]. Emphatically, intermetallic tungsten bonding with other transition metals is regarded as a candidate worth consider because of the more moderate binding energy resulting from band structure changes, as well as greatly increased edge sites, by activating the close-packed basal surface in the metal phase [26, 27]. Some recent studies have proven that the strong interaction between Ni and W was beneficial for achieving improved HER performance [28-30]. Moreover, some similar groups of compounds, such as Ni-Mo and Co-Mo, have also been reported with optimized cyclitic effects [31-33]. Therefore, it is not hard to expect that the effective combination of Co-W might also have an analogous favorable influence, and developing a W-doped metallic solid solution + Ni-based hydroxide polymetallic heterostructure with good morphology is valuable for motivating alkaline HER activity.

Conversely, the sluggish kinetics of the oxygen evolution reaction (OER, 1.23 V vs. RHE) restrict the efficiency of the overall electrolyzer to some extent, and adopting the urea oxidation reaction (UOR) with a lower theoretical potential (0.37 V vs. RHE) to replace the OER would effectively upgrade the overall electrocatalytic performance [34–36].

Enlightened by the above discussions, a Janus-like, delicate NiCo(OH)<sub>x</sub>-Co<sub>y</sub>W catalyst with a bush-like heterostructure was fabricated on carbon paper (CP) via gas-templateassisted electrodeposition, followed by an electrochemical etching-growth process. As expected, owing to the polymetallic synergy and heterogeneous structures, NiCo(OH)<sub>x</sub>-Co<sub>v</sub>W exhibits remarkable HER performance in an alkaline solution, with an ultralow overpotential of 21 and 139 mV to deliver 10 and 500 mA cm<sup>-2</sup>, respectively. Further in-depth analysis suggests that (1) the 2D nanosheet + 3D bush-like structure provides sufficient surface area and an adequate bubble diffusion path; (2) integrating NiCo hydroxide with a CoW solid solution results in electron redistribution at the interface, which is associated with the metallicity together promoting electrical conductivity and mass transfer; (3) amorphous NiCo hydroxide serves to accelerate the dissociation barrier of water molecules (Volmer step); (4) defect enrichment in the W-doped phase is employed to provide sufficient sites, moderate binding energy for adsorption/desorption of the H intermediate, and H<sub>2</sub> release (Heyrovsky step and Tafel step). In addition, NiCo(OH)<sub>x</sub>-Co<sub>y</sub>W also performs well in UOR and is encouraged through bifunctionality. A two-electrode electrolyzer (1 M KOH+0.3 M urea) is used to drive overall electrolysis at a low potential of 1.51 V to deliver 50 mA cm $^{-2}$ . Importantly, the energy efficiency of the catalyst synthesis and test was realized by a solar-powered system. This work provides an insight into the design and effective synthesis of heterostructured and intermetallic catalysts via a novel route, while suggesting a very promising environmentally friendly process for practical applications.

#### **2** Experimental Section

#### 2.1 Chemicals

CoSO<sub>4</sub>·6H<sub>2</sub>O ( $\geq$  99.0%), Na<sub>2</sub>WO<sub>4</sub> ( $\geq$  99.0%), Na<sub>3</sub>(C<sub>3</sub>H<sub>5</sub>O<sub>7</sub>)·2H<sub>2</sub>O ( $\geq$  99.0%), NiCl<sub>2</sub>·2H<sub>2</sub>O ( $\geq$  99.0%), NaCl ( $\geq$  99.0%), urea ( $\geq$  99.0%), Nafion solution (5 wt%), platinum on carbon (20 wt% Pt/C), KOH ( $\geq$  99.0%), and hydrochloric acid (HCl,  $\geq$  99.0%) were used as received, without further purification, and all aqueous solutions were prepared with ultrapure water (> 18.25 MΩ cm) obtained from Millipore system.

#### 2.2 Synthesis of CoW and NiCo(OH)<sub>x</sub>-Co<sub>v</sub>W

The electrodeposited CoW solid solution was executed with a two-electrode system, 100 mL electrolyte contained  $CoSO_4.6H_2O$  (150 mmol),  $Na_3(C_3H_5O_7).2H_2O$  (90 mmol),  $Na_2WO_4.2H_2O$  (25 mmol), and  $Na_2SO_4$  (5 mmol), with an adjustment pH value of 5.5. CP and graphite rods were used as the working and counter electrodes, respectively. An optional reaction potential of -8 V was held for 800 s at ambient temperature and powered via a solar-photovoltaic electricity system. The as-prepared sample was then transferred into an etching solution (NiCl<sub>2</sub>.6H<sub>2</sub>O + NaCl) for 12 h to achieve the internal redox reaction and spontaneous growth of NiCo hydroxide. All the compared samples were treated with the same process, and the Cl<sup>-</sup> and Ni<sup>2+</sup> contents were adjusted.

#### 2.3 Electrochemical Measurement

The electrochemical measurements were performed using a CHI 660e Electrochemistry Workstation. In the threeelectrode measurement system, a graphite rod and saturated calomel electrode were adopted as the counter electrode and reference electrode, respectively. All as-prepared samples were directly used as the working electrodes. The overall splitting test was conducted using NiCo(OH)<sub>x</sub>-Co<sub>y</sub>W for both the anode and cathode. The HER measured solution was 1.0 M KOH solution (pH = 13.7, 50 mL), and 1 M KOH + 0.3 M urea solution was used in UOR and ureaassisted water splitting. Linear sweep voltammetry (LSV) polarization curves were acquired at a scan rate of 5 mV s<sup>-1</sup> with 85% IR compensation. Electrochemical impedance spectroscopy (EIS) measurements were performed at frequencies ranging from 10 to 0.001 Hz at -0.1 V (vs. RHE). The double-layered capacitances ( $C_{\rm dl}$ ) of these fabricated electrodes were measured by cyclic voltammetry (CV) curves from 0.11 to 0.21 V (vs. RHE) for HER at different scan rates, and ECSA was estimated by the value of  $C_{\rm dl}/0.04$ .

#### 2.4 Characterization

The morphology was characterized via scanning electron microscopy (SEM, Hitachi S4800, 5 kV), atomic force microscopy (AFM, Dimension Fastscan), and transmission electron microscopy (TEM, JEM 2100, 200 kV). X-ray diffraction (XRD, D/max2550V with Cu K $\alpha$  radiation of  $\lambda$  = 1.541841 Å) was used to determine the crystal structure. The surface composition and valence of the sample were analyzed using X-ray photoelectron spectroscopy (XPS, Thermo Escalab 250, C 1 s peak at 284.5 eV, and monochromatic He I light source of 21.2 eV). Fourier transform infrared (FT-IR) spectroscopy was used to monitor the functional group distribution on the material surface. Scanning Kelvin probe (SKP) measurement (SKP5050 system, Scotland) was adopted to detect work function in an ambient atmosphere, and a gold electrode was used as the reference.

#### **3** Results and Discussion

#### 3.1 DFT Analysis for the Effect of Tungsten Introduction

Modifying the adsorption free energy of  $H_{ads}$  ( $\Delta G H_{ads}$ ) is undoubtedly the key factor that accelerates the reaction kinetics of the Heyrovsky step or Tafel step, thus activating the HER activity. A previous study suggested that metallic Co has extreme adsorption that restricts H<sub>2</sub> formation, and a feasibility strategy involved downshifting the d-band center via cation doping to adjust the  $\Delta G H_{ads}$  [37, 38]. Thus, density functional theory (DFT) calculations were performed to determine the HER adsorption mechanism of CoW. The optimized models of Co with or without W doping, Co<sub>3</sub>W, and heterostructured Co-Co<sub>3</sub>W are shown in Fig. 1a. The charge density distribution visually demonstrates the difference between the tungsten and cobalt atoms (Fig. S1). The introduction of W effectively regulates the electronic environment in the form of doping or a new phase, thus

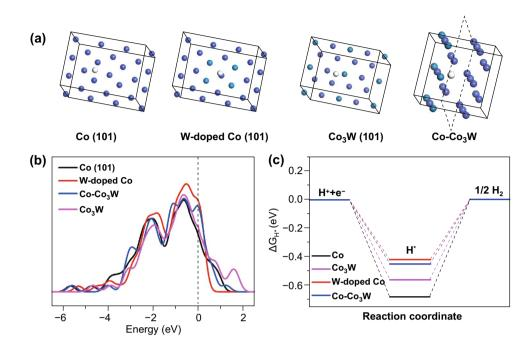


Fig. 1 a Top (up) views of the Co, W-doped Co,  $Co_3W$  and  $Co-Co_3W$  heterostructure. b Density of states comparison with or without W introduction. c Free energy diagrams for H\* adsorption

tuning the d-band center toward the Fermi level (Fig. 1b). W-doped Co,  $Co_3W$ , and  $Co-Co_3W$  exhibit a more appropriate  $\Delta G H_{ads}$  value of -0.42, 0.55, and 0.45 eV, i.e., higher than the Co site without introduction of W (-0.69 eV) (Fig. 1c). The DFT results indicate that the collaborative Co and W sites, and the Co-Co<sub>3</sub>W interface are beneficial for the adsorption/desorption kinetics of  $H_{ads}$  with the local electronic redistribution, suggesting the synergistic effect of Co-W collaboration.

#### 3.2 Structure and Composition Characteristics

Figure 2a shows a schematic of an environmentally friendly process for this study. The synthesis and use of  $NiCo(OH)_x$ - $Co_yW$  were all solar-driven processes with zero-pollution. The detailed preparation of  $NiCo(OH)_x$ - $Co_yW$  catalyst is shown in Fig. 2b. The precursor of CoW solid solution (labeled CoW) supported on CP (1×1 cm<sup>-2</sup>) was first prepared by solar-driven gas-template electro-deposition, followed by soaking in the etching solution (NiCl<sub>2</sub>· $6H_2O$  + NaCl) to form an in situ external NiCo hydroxide shell. The as-prepared CoW solid solution underwent a deposition at different potentials for 800 s. The inevitable H<sub>2</sub> evolution occurs simultaneously with

deposition, which can be exploited as a dynamic template that prompts upward vertical growth (Movie S1 and Fig. S2). SEM images of Figs. 3a and S5 show that under a potential of -8 V, the bush-like CoW is arranged at a high density and enriched with porous structure. For comparison, the other samples deposited at -1.5 and -5 V were also synthesized without the obvious longitudinal growth structure (Fig. S3), suggesting that the deposited potential is a key factor for the final obtained production morphology (Fig. S4). Then, the CoW precursor was immersed in an etching solution (50 mM NaOH and 500 mM NaCl) to undergo surface reconstruction via electrochemical corrosion (labeled as CoW-500-Ni). The growth mechanism is illustrated in Fig. 3b. The oxygen corrosion reaction consists of an oxygen reduction reaction ( $O_2 \rightarrow OH^-$ ), while the adsorbed Cl<sup>-</sup> ion also drives the electron transfer process. A higher cobalt content could take precedence over tungsten to participate in metal oxidation behavior  $(Co + nOH^- \rightarrow Co(OH)_x + ne)$ . Regarding the effect of immersion time, it was observed that no significant hydroxide nanosheet morphology initially emerged. With increased immersion time, an ideal morphology of hydroxide nanosheet array can be obtained after 12 h, while prolonged time causes the active material to partially fall off (Fig. S6), suggesting that immersion

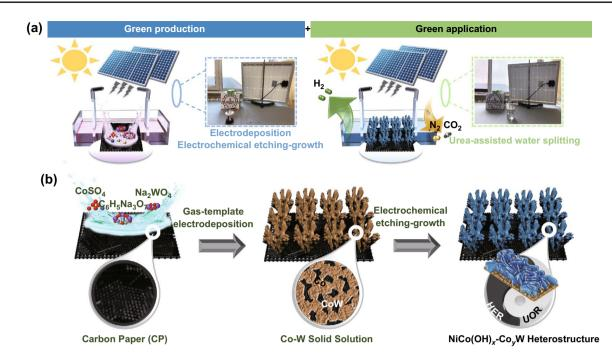


Fig. 2 a Schematic of green production of catalyst and green application of hydrogen evolution. b Illustration of the synthetic process for  $NiCo(OH)_x$ - $Co_vW$ 




Fig. 3 a SEM image of CoW. b Illustration of the etching-growth mechanism and c, d SEM image of CoW-500-Ni with different magnification. e AFM image. f HRTEM image, partial Fourier transform and SAED image. g, h HAADF-TEM image and elemental mappings of CoW-500-Ni

( ( ( )

time is an important factor in the final obtained morphology. SEM images with different magnifications in Fig. 3c and d show that for CoW-500-Ni, the soaking treatment maintains the overall structural integrity with array coating. The Brunauer-Emmett-Teller (BET) specific surface area of CoW-500-Ni was calculated as  $1.93 \text{ m}^2 \text{ g}^{-1}$  (Fig. S7). The ultrathin hydroxide nanosheet in the coating arrays was approximately 4.36 nm, as measured by atomic force microscope (AFM, Fig. 3e), ensuring an abundant surface area for the reaction contact. In Fig. 3f, high-resolution transmission electron microscopy (HRTEM) images show that the interface intuitively exists between the metallic phase and the amorphous hydroxide phase. The well-defined lattice fringes with inter-planar distances of 0.291 and 0.191 nm corresponding to Co (101) and Co<sub>3</sub>W (101), respectively, specify the formation of Co and CoW alloy, as further analyzed by selected area electron diffraction (SAED). In addition, the presence of observable internal defects within a solid solution is considered beneficial for providing abundant sites [33]. The homogeneous distribution of Ni, Co, W, and O was further demonstrated by TEM energy-dispersive X-ray spectroscopy (TEM-EDS) elemental mapping (Fig. 3g–j). The above characterizations confirm the successful construction of the NiCo(OH)<sub>x</sub>-Co<sub>y</sub>W catalyst with a hierarchical bush-like heterostructure.

XPS was further performed to clarify the chemical composition and coordinated electronic environment. The wide range spectrum of CoW indicates the coexistence of Co, W, and O elements, with atomic ratios of 74.2%, 11.9%, and 13.9%, respectively, which slightly different from the ICP result (Table S1); this is mainly due to the surface layer distribution of Ni. The increased O element ratio of CoW-500-Ni (Fig. S8) suggests the successful introduction of Ni. Detailed information corresponding to the peaks is presented in Table S2. In Fig. 4a, the Ni 2p high-resolution spectra of CoW-500-Ni exhibit two main peaks at 855.8 and 873.4 eV, corresponding to Ni  $2p_{3/2}$  and Ni  $2p_{1/3}$ , respectively, with an energy gap of 17.6 eV, indicating the presence of Ni(OH)<sub>2</sub> [39]. The Co 2p spectra of CoW and CoW-500-Ni are presented in Fig. 4b. For CoW, the peak at 777.3 eV corresponds to the Co<sup>0</sup>, and the peak at 780.6 eV corresponding to  $Co^{2+}$  results from the inevitable oxidation. Significantly

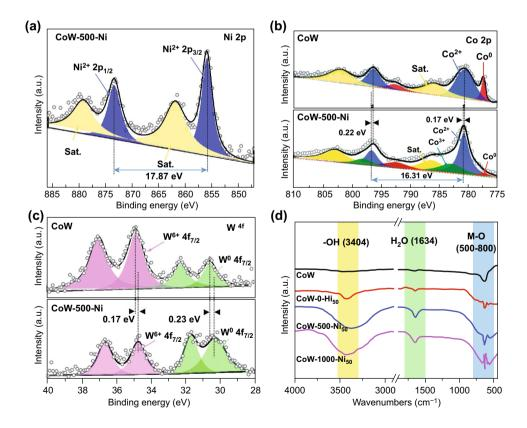


Fig. 4 a Ni 2p XPS spectra of CoW-500-Ni. b Co 2p spectra and c W 4d spectra of the comparison between CoW-500-Ni and CoW. d FT-IR spectra of CoW and all the etching samples

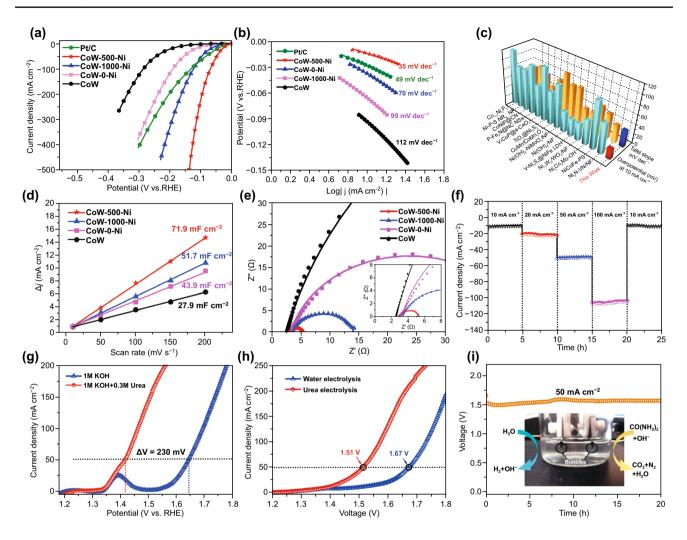
in CoW-500-Ni, a new peak at 783.2 eV is attributed to the higher valence states of Co (Co<sup>3+</sup>) and the characteristic peaks of Co<sup>0</sup> have little attenuation, which is attributed to the surface etching-growth process. The Co<sup>2+</sup> peaks at 780.7 and 796.1 eV matched with the energy of Co–O also positively shift to 0.22 and 0.17 eV owing to the interfacial electron excursion [40]. In Fig. 4c, the binding energy of the W 4d peak in CoW can be deconvoluted into W<sup>0</sup> (30.6 eV) and W<sup>6+</sup> (34.7 eV) [40]. For CoW-500-Ni, the increased peak intensity ratios of W<sup>0</sup> and W<sup>6+</sup> with a negative shift (0.23 and 0.17 eV) were observed, indicating the extra charge transfer from the hydroxide to the internal metallic phase. The interfacial electronic redistribution between NiCo hydroxides and CoW is beneficial for activating the electrocatalytic properties [41].

Considering the criticality of Cl<sup>-</sup> ions in etching, solutions with different NaCl concentrations (0 and 1000 mM) were also employed to investigate the impact systemically (labeled CoW-0-Ni and CoW-1000-Ni, respectively). The SEM images (Fig. S9) of the above two samples show that with the increase in Cl- concentration, the nanosheets become larger in size and more densely packed. Moreover, the same composition as CoW-500-Ni and an increase in O ratio were detected via XPS analysis (Fig. S10). To explore the influence mechanism of Cl<sup>-</sup> concentration, the corrosion curve of the precursor (Fig. S11) was measured. The anodic corrosion potential of -0.6 V (vs. SCE) is much lower than the O2 reduction potential, ensuring a spontaneous corrosion reaction, while the corrosion current density is positively correlated with Cl<sup>-</sup> concentration. XRD patterns were then investigated for the crystalline characterization of the CoW solid solution, as shown in Fig. S12. Except for a wild peak at 21° of CP, the diffraction peaks match well with the standard pattern of Co (JCPDF No. 05-0727), certifying the poor crystallinity, and no significant characteristic peak was detected possibly due to the presence of a low quantity of W-doped alloy [42]. For the etched sample, the undetectable characteristic peaks of Ni and Co-based hydroxides, demonstrating their amorphous state, were consistent with the HRTEM analysis. FT-IR was utilized to test the surface changes before and after the soaking treatment. As shown in Fig. 4d, the bending vibration peaks at 3404,  $1634 \text{ cm}^{-1}$  and ranging in 500–800 cm<sup>-1</sup> are belong to –OH, absorbed H<sub>2</sub>O and M–O (M: Ni and Co) respectively, further proving the generation of hydroxides [43]. For CoW and all of the etched samples, the increased peak intensity is positively correlated with the change of in Cl- concentration, which is attributed to the strengthened etching-growth behavior. Especially, no W–O bending vibration was detected at 832 cm<sup>-1</sup>, illustrating that W is not involved in surface reconstruction, and all echoes the above analysis [44]. These results not only reveal the successful construction of a mixed-crystalline polymetallic hydroxide heterostructure of NiCo(OH)<sub>x</sub>-Co<sub>y</sub>W but also confirm the significant interfacial effects, providing an encouraging opportunity for optimizing the catalytic performance.

#### 3.3 Electrocatalytic Performance

To achieve efficient hydrogen evolution, the electrocatalytic HER performance was first evaluated via LSV. Concurrently, the as-prepared samples (CoW, CoW-0-Ni, CoW-500-Ni, CoW-1000-Ni) and 20% Pt/C catalyst (1 mg cm<sup>-2</sup>) were also adopted for comparison. A three-electrode system was employed, and the polarization curves are shown in Fig. 5a with 85% IR compensation. It is clear that compared with CoW, the HER activity after soaking treatment was significantly enhanced. CoW-500-Ni exhibits superior activity with an extremely low onset potential close to 0 V, and a small overpotential of 21 mV (to deliver current densities of 10 mA  $cm^{-2}$ ), which is parallel to commercial Pt/C (28 mV) and is better than CoW-1000-Ni (52 mV) and CoW-0-Ni (91 mV). Furthermore, CoW-500-Ni also undergoes a high current density of 500 mA  $cm^{-2}$  with a low overpotential of 139 mV. The HER intrinsic activities are determined by its reaction kinetics, which can be intuitively visualized via the derived Tafel plots (Fig. 5b). The Tafel slope of CoW-500-Ni is 35 mV  $dec^{-1}$ , which is lower than that of Pt/C (49 mV dec<sup>-1</sup>), CoW-1000-Ni (70 mV dec<sup>-1</sup>), CoW-0-Ni (99 mV dec<sup>-1</sup>), and CoW (112 mV dec<sup>-1</sup>). All these results indicate that the catalytic process follows the Volmer-Hylovsky mechanism, and the assembly of the heterostructure accelerates the control of the rate-determined Volmer step. Notably, CoW-500-Ni demonstrated smooth and highly competitive results among the recent representative HER catalysts (Fig. 5c and Table S3).

Further tests were performed to explore the details of the outstanding performance. Adequate active areas are extremely important for HER performance. The electrochemical surface area (ECSA) was calculated to investigate the density of active sites by double-layer capacitance ( $C_{\rm dl}$ )



**Fig. 5** a HER polarization curves and **b** Tafel slopes of Pt/C, CoW, CoW-0-Ni, CoW-500-Ni, and CoW-1000-Ni. **c** Comparison of HER performance with recent represent work. **d**  $C_{\rm dl}$  value and **e** EIS Nyquist plots at a given potential for different electrocatalysts. **f** Chronopotentiometric curves at different current densities. **g** UOR and OER polarization curves of CoW-500-Ni. **h** Overall splitting of CoW-500-Ni with and without urea assistant. **i** Galvanostatic curve of the urea-added electrolyzer at 50 mA cm<sup>-2</sup>

in Fig. 5d via cyclic voltammetry CV curves (Fig. S13). The calculated  $C_{dl}$  values of CoW-1000-Ni and CoW-0-Ni are 51.7 and 43.9 mF cm<sup>-2</sup>, respectively, which are obviously higher than the 27.9 mF cm<sup>-2</sup> of CoW, illustrating that the proper etching treatment could dramatically increase the number of exposed active sites. In particular, CoW-500-Ni has a maximum  $C_{dl}$  of 71.9 mF cm<sup>-2</sup> and the ECSA normalized LSV curves of all prepared samples demonstrate that CoW-500-Ni also has outstanding intrinsic activity. The TOF values of CoW-500-Ni at an overpotential of 100 mV are 0.87 s<sup>-1</sup>, which is significantly higher than that of the other samples, demonstrating the more active site exposure (Fig. S14). To studies the electrode kinetics, EIS was

measured with the Nyquist fitting curves (Fig. 5e) at an operating overpotential of 100 mV. The calculated values are systematically listed in Table S4. By comparing the charge transfer resistance ( $R_{ct}$ ), CoW-500-Ni has a minimum value of 2.54  $\Omega$ , demonstrating the fast electron transport during the HER process, which is indispensable for excellent HER performance, especially at high current densities. The corresponding Bode curves demonstrate a single electrochemical process of charge transfer (Fig. S15). All of the above results indicate that etching treatment to assemble the mixed-crystal heterostructure is essential for promoting HER activity, and CoW-500-Ni is the best candidate, derived from its appropriate surface modification. Further, CoW-1000-Ni exhibited a Faradaic efficiency (FE) of approximately 100% (Fig. S16), with excellent energy efficiency during the alkaline HER process. Since the long-term stability of the catalyst is a key parameter for evaluating the practical application value, CoW-1000-Ni was then measured by chronopotentiometric curves with a multi-step current density (10, 20, 50, and 100 mA cm<sup>-2</sup>). As shown in Fig. 5f, CoW-500-Ni exhibits strong stability and only a small attenuation after 25 h at 10 mA cm<sup>-2</sup>. The SEM images after the stability test (Fig. S17) show that the primary morphology is well maintained, implying its robust long-term stability, which is consistent with the subsequent XPS results after 3 h HER test. Further HER tests of CoW-500-Ni were also carried out in a neutral system (pH = 7), but failed to demonstrate good catalytic activity (Fig. S18).

To explore the electrocatalytic bifunctionality, the anodic performance was also investigated. The LSV curves of all groups exhibit poor OER activity (an overpotential higher than 300 mV under 50 mA cm<sup>-2</sup>, Fig. S19), which is a significant obstacle to applications in electrolysis. Considering the lower theoretical voltage of the UOR (0.37 V) compared to water oxidation (OER, 1.23 V), we further measured the performance of CoW-500-Ni for OER and UOR in 1 M KOH with and without 0.3 M urea, respectively. As exhibited in Fig. 5g, the LSV curves show that the CoW-500-Ni requires only 1.34 V (vs RHE) to deliver 10 mA  $cm^{-2}$  and requires 1.41 V at a current density of 50 mA cm<sup>-2</sup>, which is clearly lower than that of the OER, indicating that a faster reaction kinetics of the urea oxidation process is preferential. We also tested the HER performance of urea introduction and the negligible change in Fig. S20 proved that there was almost no effect on the cathode reaction. The overall UOR activity is better than that of the OER for all candidates. In particular, the enhanced UOR performance of all the soaking groups was better than that of the CoW, directly confirming the promoting effect of the 0.3 M heterostructure (Fig. S21). Comparing the LSV curve under different urea concentrations, it is determined to be good for driving UOR (Fig. S22). Inspired by the superior Janus performance, the selfsupported CoW-500-Ni was simultaneously employed as both the anode and cathode to drive urea-assisted electrolysis. In Fig. 5h, the anodic current density in the urea-added solution sharply rises at 1.34 V and only requires 1.51 V to achieve a current density of 50 mA  $cm^{-2}$ , which is obviously lower than that required by water electrolysis (1.67 V),

indicating significant energy saving. As shown in Fig. 5i, a 20-h working measurement in urea electrocatalysis with negligible activity loss also exhibits long-term durability. A fully solvable solar-powered system was assembled with an output voltage of 1.50 V, and concurrently, gas evolution at both electrodes was clearly visible (Fig. S23 and Movie S2), realizing the efficient and flexible conversion between renewable energy sources. The electrochemical test results indicate the enhanced electrocatalytic performance of CoW-500-Ni for efficient H<sub>2</sub> evolution.

#### 3.4 Electrocatalytic Mechanism Analysis

On the basis of the remarkable electrocatalysis performance, we systemically characterized the heterostructured  $NiCo(OH)_x$ -Co<sub>y</sub>W to determine the HER boost mechanism. First, the surface chemical change of CoW-500-Ni after 3 h of HER was investigated via XPS analysis. A wide range of spectra and Ni 2p, Co 2p, and W 4f spectra (Fig. S24) confirm the compositional stability. Focusing on the O 1 s spectra, the monitored peak at 530.1 eV corresponds to the M-O functional group. As shown in Fig. 6a, the 531.2 eV peak of CoW-500-Ni is ascribed to OH<sup>-</sup>, which increases significantly after the HER test, whereas the OH<sup>-</sup> peak of CoW only has a modest promotion. This phenomenon results from the amorphous NiCo-hydroxides having a stronger tensile effect on -OH, effectively enhancing the water dissociation ability and optimizing the reaction kinetics of the Volmer step [45]. Considering the effect of Ni content on the HER activity, different amounts (0 and 100 mM of Ni<sup>2+</sup>, samples denoted as CoW-500-Ni<sub>0</sub> and CoW-500-Ni<sub>100</sub>, respectively) were used in the etching solution to conduct the study. SEM images and EDS analysis in Fig. S25 show that an increased Ni concentration acts directly in the catalyst atomic ratio of Ni without causing obvious morphological changes, and the LSV curves in Fig. S26 demonstrate that CoW-500-Ni (with 50 mM of Ni) is superior to the others. These results demonstrate the importance of the appropriate Ni-Co ratio to obtain the best activity. Second, work functions (WF) of heterogeneous structures are measured via a scanning Kelvin probe technique (SKPT) to explore the interface effect. In Fig. 6b, the calculated WF value of CoW-500-Ni (4.79 eV) is lower than CoW (5.01 eV), suggesting sufficient highway has been established, as well as a faster charge transfer ability that stems from the wide heterogeneous interface

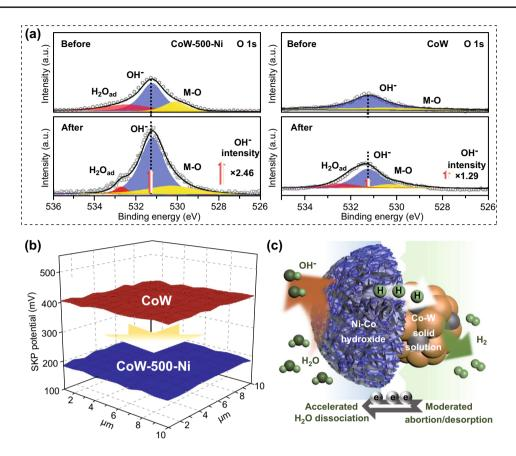


Fig. 6 a XPS O 1s spectra of CoW-500-Ni and CoW before and after 3 h HER. b WF spectra comparison of CoW-500-Ni and CoW. c Schematic illustration of the optimal HER mechanism

range to overcome hydroxide weak conductivity. Third, given the aforementioned DFT analysis and the comparative experiment analysis without the introduction of tungsten (Fig. S27), the surface adsorption energy of the CoW phase tends to be moderate due to W doping, which is conducive to the subsequent chemical desorption/electrocatalytic desorption. The internal defects observed in HRTEM provide additional sites for atom absorption, thus optimizing the reaction path from  $H_{ads}$  to  $H_2$  [46]. Finally, the bush-like arrays constructed by the densely stacked metal nanoparticles and the ultrathin amorphous hydroxide shells provide sufficient active area and fast gas release pathways, endowing exposed highly active areas and faster gas release pipelines [47, 48]. Summarized by the above discussion, Fig. 6c graphically illustrates the optimized HER mechanism of the NiCo(OH)<sub>x</sub>-Co<sub>y</sub>W electrocatalyst. Water molecule dissociation of the Volmer step occurs on the amorphous hydroxide surface sites and the generated  $\mathbf{H}_{\mathrm{ads}}$  tend to migrate toward the internal site for the Heyrovsky step or Tafel step while

rapid charge transfer ensures that the reaction is sustained. Meanwhile, the mechanism analysis of the interface and doping engineering is also applied to the promoted UOR kinetics through the cyclic transformation of M-OH and M-OOH, which supports the considerable UOR activity of NiCo(OH)<sub>x</sub>-Co<sub>y</sub>W [35, 49, 50].

#### **4** Conclusions

In summary, a delicate electrocatalyst of NiCo(OH)<sub>x</sub>-Co<sub>y</sub>W with a bush-like heterostructure was realized via a novel and environmentally friendly synthetic route. As expected, the self-supported catalyst exhibited excellent HER performance in alkaline solutions. The mixed-crystalline heterostructure results in electron redistribution and amorphous NiCo hydroxide accelerates the Volmer step rate while the crystal CoW phase ensures the matching of the Tafel and Heyrovsky steps, thus promoting reaction kinetics. Additionally, the unique morphology endows a higher specific active

area and faster gas release, while a heterogeneous interface guarantees efficient charge transfer. The synergistic effects of all steps determine the excellent HER performance. Meanwhile, NiCo(OH)<sub>x</sub>-Co<sub>y</sub>W also exhibited remarkable UOR activity. Prompted by the bifunctional performance, it succeeded in both cathodic H<sub>2</sub> generation and anodic urea oxidation under the drive of a solar—power system and attained a current density of 50 mA cm<sup>-2</sup> at only 1.51 V. This work provides an innovative guidance for the design and synthesis of heterostructured catalysts, while also confirming the broad prospects of electrolysis hydrogen production in practical applications.

**Acknowledgements** This work was financially supported by the National Natural Science Foundations of China (21878061).

**Open Access** This article is licensed under a Creative Commons Attribution 4.0 International License, which permits use, sharing, adaptation, distribution and reproduction in any medium or format, as long as you give appropriate credit to the original author(s) and the source, provide a link to the Creative Commons licence, and indicate if changes were made. The images or other third party material in this article are included in the article's Creative Commons licence, unless indicated otherwise in a credit line to the material. If material is not included in the article's Creative Commons licence and your intended use is not permitted by statutory regulation or exceeds the permitted use, you will need to obtain permission directly from the copyright holder. To view a copy of this licence, visit http://creativecommons.org/licenses/by/4.0/.

**Supplementary Information** The online version contains supplementary material available at https://doi.org/10.1007/s40820-021-00639-x.

#### References

- M. Ball, M. Wietschel, The future of hydrogen opportunities and challenges. Int. J. Hydrog. Energy 34(2), 615–627 (2009). https://doi.org/10.1016/j.ijhydene.2008.11.014
- R.L. Arevalo, S.M. Aspera, M.C.S. Escano, H. Nakanishi, H. Kasai, Tuning methane decomposition on stepped Ni surface: the role of subsurface atoms in catalyst design. Sci. Rep. 7, 8 (2017). https://doi.org/10.1038/s41598-017-14050-3
- A. Sivanantham, P. Ganesan, S. Shanmugam, Hierarchical NiCo<sub>2</sub>S<sub>4</sub> nanowire arrays supported on Ni foam: An efficient and durable bifunctional electrocatalyst for oxygen and hydrogen evolution reactions. Adv. Funct. Mater. 26(26), 4661–4672 (2016). https://doi.org/10.1002/adfm.201600566
- K. Mazloomi, C. Gomes, Hydrogen as an energy carrier: Prospects and challenges. Renew Sust. Energy Rev. 16(5), 3024–3033 (2012). https://doi.org/10.1016/j.rser.2012.02.028

- X.X. Zou, Y. Zhang, Noble metal-free hydrogen evolution catalysts for water splitting. Chem. Soc. Rev. 44(15), 5148–5180 (2015). https://doi.org/10.1039/c4cs00448e
- E.L. Hu, Y.F. Feng, J.W. Nai, D. Zhao, Y. Hu et al., Construction of hierarchical Ni-Co-P hollow nanobricks with oriented nanosheets for efficient overall water splitting. Energy Environ. Sci. 11(4), 872–880 (2018). https://doi.org/10.1039/c8ee0 0076j
- Y. Zheng, Y. Jiao, M. Jaroniec, S.Z. Qiao, Advancing the electrochemistry of the hydrogen-evolution reaction through combining experiment and theory. Angew. Chem. Int. Ed. 54(1), 52–65 (2015). https://doi.org/10.1002/anie.201407031
- M. Gong, W. Zhou, M.C. Tsai, J.G. Zhou, M.Y. Guan et al., Nanoscale nickel oxide/nickel heterostructures for active hydrogen evolution electrocatalysis. Nat. Commun. 5, 6 (2014). https://doi.org/10.1038/ncomms5695
- R.P. Li, Y. Li, P.X. Yang, D. Wang, H. Xu et al., Electrodeposition: synthesis of advanced transition metal-based catalyst for hydrogen production via electrolysis of water. J. Energy Chem. 57, 547–566 (2020). https://doi.org/10.1016/j.jechem.2020.08.040
- X.K. Huang, X.P. Xu, X.X. Luan, D.J. Cheng, Cop nanowires coupled with comop nanosheets as a highly efficient cooperative catalyst for hydrogen evolution reaction. Nano Energy 68, 9 (2020). https://doi.org/10.1016/j.nanoen.2019.104332
- H.M. Sun, Z.H. Yan, F.M. Liu, W.C. Xu, F.Y. Cheng et al., Self-supported transition-metal-based electrocatalysts for hydrogen and oxygen evolution. Adv. Mater. 32(3), 18 (2020). https://doi.org/10.1002/adma.201806326
- H.Y. Jin, C.X. Guo, X. Liu, J.L. Liu, A. Vasileff et al., Emerging two-dimensional nanomaterials for electrocatalysis. Chem. Rev. 118(13), 6337–6408 (2018). https://doi.org/10.1021/acs. chemrev.7b00689
- R. Subbaraman, D. Tripkovic, K.C. Chang, D. Strmcnik, A.P. Paulikas et al., Trends in activity for the water electrolyser reactions on 3d M(Ni Co, Fe, Mn) hydr(oxy)oxide catalysts. Nat. Mater. 11(6), 550–557 (2012). https://doi.org/10.1038/ nmat3313
- Z.H. Dong, F. Lin, Y.H. Yao, L.F. Jiao, Crystalline Ni(OH)<sub>2</sub>/ amorphous NiMoO<sub>x</sub> mixed-catalyst with pt-like performance for hydrogen production. Adv. Energy Mater. 9(46), 7 (2019). https://doi.org/10.1002/aenm.201902703
- W.J. Liu, J. Bao, M.L. Guan, Y. Zhao, J.B. Lian et al., Nickelcobalt-layered double hydroxide nanosheet arrays on Ni foam as a bifunctional electrocatalyst for overall water splitting. Dalton Trans. 46(26), 8372–8376 (2017). https://doi.org/10. 1039/c7dt00906b
- C. Lv, X. Wang, L. Gao, A. Wang, S. Wang et al., Triple functions of Ni(OH)<sub>2</sub> on the surface of Wn nanowires remarkably promoting electrocatalytic activity in full water splitting. ACS Catal. **10**(22), 13323–13333 (2020). https://doi.org/10.1021/acscatal.0c02891
- H. Han, H. Choi, S. Mhin, Y.R. Hong, K.M. Kim et al., Advantageous crystalline-amorphous phase boundary for enhanced electrochemical water oxidation. Energy Environ. Sci. 12(8), 12 (2019). https://doi.org/10.1039/c9ee00950g

- J.M. Wei, M. Zhou, A.C. Long, Y.M. Xue, H.B. Liao et al., Heterostructured electrocatalysts for hydrogen evolution reaction under alkaline conditions. Nano-Micro Lett. 10(4), 15 (2018). https://doi.org/10.1007/s40820-018-0229-x
- T.T. Ruan, B. Wang, Y.B. Yang, X. Zhang, R.S. Song et al., Interfacial and electronic modulation via localized sulfurization for boosting lithium storage kinetics. Adv. Mater. 32(17), 2000151 (2020). https://doi.org/10.1002/adma.202000151
- H.J. Yin, S.L. Zhao, K. Zhao, A. Muqsit, H.J. Tang et al., Ultrathin platinum nanowires grown on single-layered nickel hydroxide with high hydrogen evolution activity. Nat. Commun. 6, 8 (2015). https://doi.org/10.1038/ncomms7430
- J. Hu, S. Li, Y. Li, J. Wang, Y. Du et al., A crystalline–amorphous Ni–Ni(OH)<sub>2</sub> core–shell catalyst for the alkaline hydrogen evolution reaction. J. Mater. Chem. A 8(44), 23323–23329 (2020). https://doi.org/10.1039/D0TA08735A
- 22. J.W. Zhao, M.F. Shao, D.P. Yan, S.T. Zhang, Z.Z. Lu et al., A hierarchical heterostructure based on Pd nanoparticles/layered double hydroxide nanowalls for enhanced ethanol electrooxidation. J. Mater. Chem. A 1(19), 5840–5846 (2013). https:// doi.org/10.1039/c3ta10588a
- S.C. Sun, Y.B. Feng, L. Pan, X.W. Zhang, J.J. Zou, Integrating Pt@Ni(OH)<sub>2</sub> nanowire and pt nanoparticle on C<sub>3</sub>N<sub>4</sub> with fast surface kinetics and charge transfer towards highly efficient photocatalytic water splitting. Appl. Catal. B Environ. 259, 9 (2019). https://doi.org/10.1016/j.apcatb.2019.118028
- Y.Z. Wang, Y.Y. Zhou, M.Z. Han, Y.K. Xi, H.H. You et al., Environmentally-friendly exfoliate and active site self-assembly: Thin 2d/2d heterostructure amorphous nickel-iron alloy on 2d materials for efficient oxygen evolution reaction. Small 15(16), 8 (2019). https://doi.org/10.1002/smll.201805435
- J. Hao, J. Liu, D. Wu, M. Chen, Y. Liang et al., In situ facile fabrication of Ni(OH)<sub>2</sub> nanosheet arrays for electrocatalytic co-production of formate and hydrogen from methanol in alkaline solution. Appl. Catal. B Environ. **281**, 119510 (2021). https://doi.org/10.1016/j.apcatb.2020.119510
- Z. Jia, T. Yang, L.G. Sun, Y.L. Zhao, W.P. Li et al., A novel multinary intermetallic as an active electrocatalyst for hydrogen evolution. Adv. Mater. 32(21), 9 (2020). https://doi.org/ 10.1002/adma.202000385
- J.R. McKone, B.F. Sadtler, C.A. Werlang, N.S. Lewis, H.B. Gray, Ni-Mo nanopowders for efficient electrochemical hydrogen evolution. ACS Catal. 3(2), 166–169 (2013). https://doi. org/10.1021/cs300691m
- C. Han, D.W. Wang, Q. Li, Z.C. Xing, X.R. Yang, Ni<sub>17</sub>W<sub>3</sub> nanoparticles decorated WO<sub>2</sub> nanohybrid electrocatalyst for highly efficient hydrogen evolution reaction. ACS Appl. Energ. Mater. 2(4), 2409–2413 (2019). https://doi.org/10. 1021/acsaem.9b00170
- M. Wang, Z. Wang, Z. Guo, Z. Li, The enhanced electrocatalytic activity and stability of NiW films electrodeposited under super gravity field for hydrogen evolution reaction. Intern. J. Hydrogen Energy 36(5), 3305–3312 (2011). https://doi.org/10.1016/j.ijhydene.2010.12.116
- H. Wu, L.Q. Kong, Y.J. Ji, J.Q. Yan, Y.M. Ding et al., Doublesite Ni-W nanosheet for best alkaline her performance at high

current density >500 mA cm<sup>-2</sup>. Adv. Mater. Interfaces **6**(10), 9 (2019). https://doi.org/10.1002/admi.201900308

- Y.-K. Li, G. Zhang, H. Huang, W.-T. Lu, F.-F. Cao et al., Ni<sub>17</sub>W<sub>3-w</sub> interconnected hybrid prepared by atmosphere- and thermal-induced phase separation for efficient electrocatalysis of alkaline hydrogen evolution. Small (2020). https://doi.org/ 10.1002/smll.202005184
- G.H. Han, H. Kim, J. Kim, J. Kim, S.Y. Kim et al., Micronanoporous MoO<sub>2</sub>@CoMo heterostructure catalyst for hydrogen evolution reaction. Appl. Catal. B Environ. 270, 118895 (2020). https://doi.org/10.1016/j.apcatb.2020.118895
- A. Nairan, P.C. Zou, C.W. Liang, J.X. Liu, D. Wu et al., NiMo solid solution nanowire array electrodes for highly efficient hydrogen evolution reaction. Adv. Funct. Mater. 29(44), 8 (2019). https://doi.org/10.1002/adfm.201903747
- S. Chen, J.J. Duan, A. Vasileff, S.Z. Qiao, Size fractionation of two-dimensional sub-nanometer thin manganese dioxide crystals towards superior urea electrocatalytic conversion. Angew. Chem. Int. Ed. 55(11), 3804–3808 (2016). https://doi.org/10. 1002/anie.201600387
- D. Khalafallah, X.Y. Li, M.J. Zhi, Z.L. Hong, 3d hierarchical NiCo layered double hydroxide nanosheet arrays decorated with noble metal nanoparticles for enhanced urea electrocatalysis. ChemElectroChem 7(1), 163–174 (2020). https://doi. org/10.1002/celc.201901423
- Z.Y. Yu, C.C. Lang, M.R. Gao, Y. Chen, Q.Q. Fu et al., Ni-Mo-O nanorod-derived composite catalysts for efficient alkaline water-to-hydrogen conversion via urea electrolysis. Energy Environ. Sci. 11(7), 1890–1897 (2018). https://doi. org/10.1039/c8ee00521d
- H. Shi, Y.T. Zhou, R.Q. Yao, W.B. Wan, X. Ge et al., Spontaneously separated intermetallic Co<sub>3</sub>Mo from nanoporous copper as versatile electrocatalysts for highly efficient water splitting. Nat. Commun. 11(1), 10 (2020). https://doi.org/10.1038/s41467-020-16769-6
- J. Zhang, T. Wang, P. Liu, Z.Q. Liao, S.H. Liu et al., Efficient hydrogen production on MoNi<sub>4</sub> electrocatalysts with fast water dissociation kinetics. Nat. Commun. 8, 8 (2017). https://doi. org/10.1038/ncomms15437
- J. Yan, W. Sun, T. Wei, Q. Zhang, Z.J. Fan et al., Fabrication and electrochemical performances of hierarchical porous Ni(OH)<sub>2</sub> nanoflakes anchored on graphene sheets. J. Mater. Chem. 22(23), 11494–11502 (2012). https://doi.org/10.1039/c2jm30221g
- L. Zhang, P.F. Liu, Y.H. Li, C.W. Wang, M.Y. Zu et al., Accelerating neutral hydrogen evolution with tungsten modulated amorphous metal hydroxides. ACS Catal. 8(6), 5200–5205 (2018). https://doi.org/10.1021/acscatal.8b01076
- Z.Q. Xue, X. Li, Q.L. Liu, M.K. Cai, K. Liu et al., Interfacial electronic structure modulation of nite nanoarrays with nis nanodots facilitates electrocatalytic oxygen evolution. Adv. Mater. **31**(21), 7 (2019). https://doi.org/10.1002/adma.20190 0430
- 42. C.W. Liang, P.C. Zou, A. Nairan, Y.Q. Zhang, J.X. Liu et al., Exceptional performance of hierarchical Ni-Fe oxyhydroxide@NiFe alloy nanowire array electrocatalysts for large

current density water splitting. Energy Environ. Sci. **13**(1), 86–95 (2020). https://doi.org/10.1039/c9ee02388g

- J.W. Li, W.M. Xu, R.C. Li, J.X. Luo, D. Zhou et al., A tremella-like Ni<sub>76</sub>Co<sub>24</sub> layered double hydroxides nanosheets as an efficient catalyst for oxygen evolution reaction. J. Mater. Sci. **51**(20), 9287–9295 (2016). https://doi.org/10.1007/ s10853-016-0175-2
- C.L. Xiang, Q.Y. Wang, Y.J. Zou, P.R. Huang, H.L. Chu et al., Simple synthesis of graphene-doped flower-like cobalt-nickeltungsten-boron oxides with self-oxidation for high-performance supercapacitors. J. Mater. Chem. A 5(20), 9907–9916 (2017). https://doi.org/10.1039/c7ta00234c
- 45. Q. Xu, H. Jiang, H. Zhang, Y. Hu, C. Li, Heterogeneous interface engineered atomic configuration on ultrathin Ni(OH)<sub>2</sub>/ Ni<sub>3</sub>S<sub>2</sub> nanoforests for efficient water splitting. Appl. Catalysis B Environ. **242**, 60–66 (2019). https://doi.org/10.1016/j. apcatb.2018.09.064
- Q.Q. Cheng, C.G. Hu, G.L. Wang, Z.Q. Zou, H. Yang et al., Carbon-defect-driven electroless deposition of pt atomic clusters for highly efficient hydrogen evolution. J. Am. Chem.

Soc. **142**(12), 5594–5601 (2020). https://doi.org/10.1021/jacs. 9b11524

- H.Y. Yang, Z.L. Chen, P.F. Guo, B. Fei, R.B. Wu, B-doping-induced amorphization of LDH for large-current-density hydrogen evolution reaction. Appl. Catal. B Environ. 261, 9 (2020). https://doi.org/10.1016/j.apcatb.2019.118240
- Y.T. Luo, L. Tang, U. Khan, Q.M. Yu, H.M. Cheng et al., Morphology and surface chemistry engineering toward pHuniversal catalysts for hydrogen evolution at high current density. Nat. Commun. 10, 9 (2019). https://doi.org/10.1038/ s41467-018-07792-9
- W. Yan, D. Wang, G.G. Botte, Nickel and cobalt bimetallic hydroxide catalysts for urea electro-oxidation. Electrochim. Acta 61, 25–30 (2012). https://doi.org/10.1016/j.electacta. 2011.11.044
- L.N. Sha, K. Ye, J.L. Yin, K. Zhu, K. Cheng et al., In situ grown 3D hierarchical MnCo<sub>2</sub>O<sub>4.5</sub>@Ni(OH)<sub>2</sub> nanosheet arrays on Ni foam for efficient electrocatalytic urea oxidation. Chem. Eng. J. **381**, 7 (2020). https://doi.org/10.1016/j.cej.2019. 122603